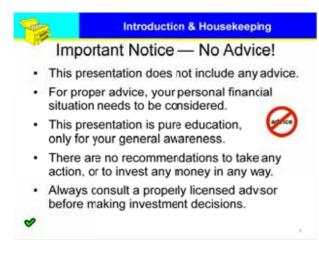




Introduction & Housekeeping Exit strategies? The long-term buy-and-hold investor rarely contemplates selling an investment position. However, the astute investor/trader who wants to protect capital and capture profits carefully considers the possibilities for exit strategies, and ruthlessly implements the chosen strategies.

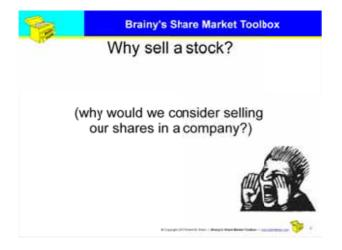












Brainy's Share Market Toolbox Why sell a stock? For a new investment position, the share price has fallen (Stop Loss); The money is needed elsewhere; The investment value has risen significantly, so it's somewhat sensible to liquidate some or all of the position (eg. the portfolio weighting risk); 4. The investment has risen to a pre-determined price target, so we want to lock in the profits and exit the position; 5. The investment position is not going anywhere and our money is not working hard enough (opportunity cost). **Brainy's Share Market Toolbox** How to "get it right"? How can we manage the risks to protect our capital? How can we maximise the profits with minimal risks? What tools can we use to help us? **Brainy's Share Market Toolbox** The "percentage fall" approach Is very common amongst investors. Is totally flawed!! → Avoid it! Ignores the fact that the emotions, sentiments and opinions of market participants are summarised in the price chart — support & resistance levels, chart patterns, etc., etc.

Brainy's Share Market Toolbox Beware! 1. You CAN go broke taking profits! 2. We can't be right 100% of the time; 3. A win/loss ratio of 40% can be a winner if losses are small and profits are bigger; 4. Let the profits run; 5. Watch the risk and money management. **Brainy's Share Market Toolbox** Price weakness Consider an exit on price weakness: Trend weakness or trend break Weakening trend MACD, Momentum, MA of Mom... Bearish divergence (MAD, RSI, Momentum, Money Flow, etc.). **Brainy's Share Market Toolbox** What are the options? Exit strategy options fall into categories: 1. Time, clock or calendar-based exits 2. Price target exits 3. Money-based exits (eg. Stop Loss) based on share price 4. Price chart features 5. Chart indicator exits.



































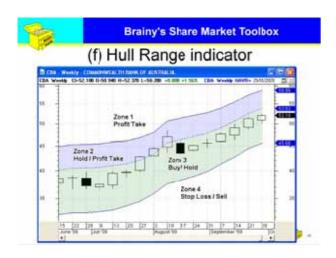
























re to	Brainy's Share Market Toolbox
16	BTW
	I send occasional email to U3A
·	My Share Market Toolbox web site:
	 Toolbox Members receive weekly email with (charts) analysis of our market
	 And there's lots more (stop loss, trends, etc)
,	Register for free and not miss out.
	Visit: www.robertbrain.com





