* Global Financial Crisis Brainy's 10 Key Lessons from the GFC* May 2009 "The share market can seem mystical and almost like black magic; but with the right support and assistance, it just seems like magic."

10 Key Lessons

Welcome & Housekeeping

Welcome

- 1. After today, if you like this seminar, please tell your friends.
- 2. If you don't like it, please let me know so I can improve it (happy to receive feedback).
- 3. Evaluation / survey form at end for "feedback".

10 Key Lessons

Welcome & Housekeeping

Housekeeping

- 1. Registration done
- 2. Hand out notes
- 3. Rest breaks, and "facilities"
- 4. Refresh





ments (tea, coffee, biscuits).	
	4

10 Key Lessons

Welcome & Housekeeping

About the presenter

- 1. Engineering degree
- 2. 30+ years professional experience
- 3. Trainer / presenter / conference facilitator
- 4. Share Market 8+ years
- 5. Technical Analyst (ATAA member)
- 6. Providing tuition and support to traders and investors
- 7. Do not hold AFS license!

4

10 Key Lessons

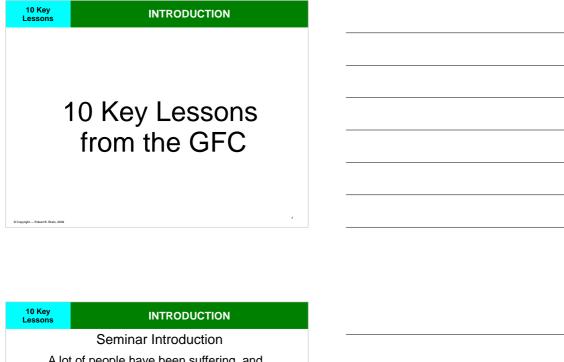
Welcome & Housekeeping

Important Notice

- 1. This presentation does not include any advice.
- 2. For proper advice, your personal financial situation needs to be considered.
- 3. This presentation is pure education, only for your general awareness.
- 4. There are no recommendations to take any action, or to invest any money in any way.
- Always consult a properly licensed advisor before making investment decisions.

5

Important Notice Activice



A lot of people have been suffering, and there is more to come :-(Property values have fallen. Some investments have been liquidated completely. • Superannuation investments have fallen in value. • Inappropriate lending margin loans, etc. Unemployment has · Issues with over-borrowing increased. that has been encouraged by · More retrenchments. some lenders. · Some investments have lost as much as 90% or more of

Some questionable advice from some experts.

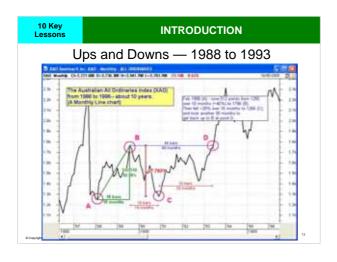
their value.

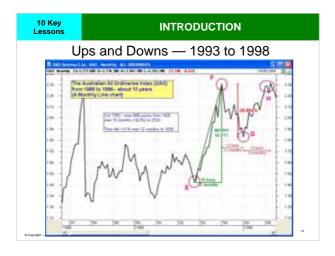
10 Key Lessons **INTRODUCTION** Seminar Introduction BUT!... A lot of people saw this coming!! How did they know? Follow the slides in your hand-out notes, and write comments as you go. Ask questions as we go.

Levels of experience?



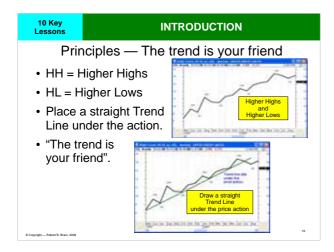


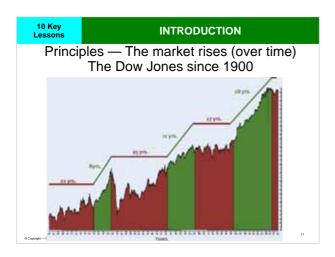




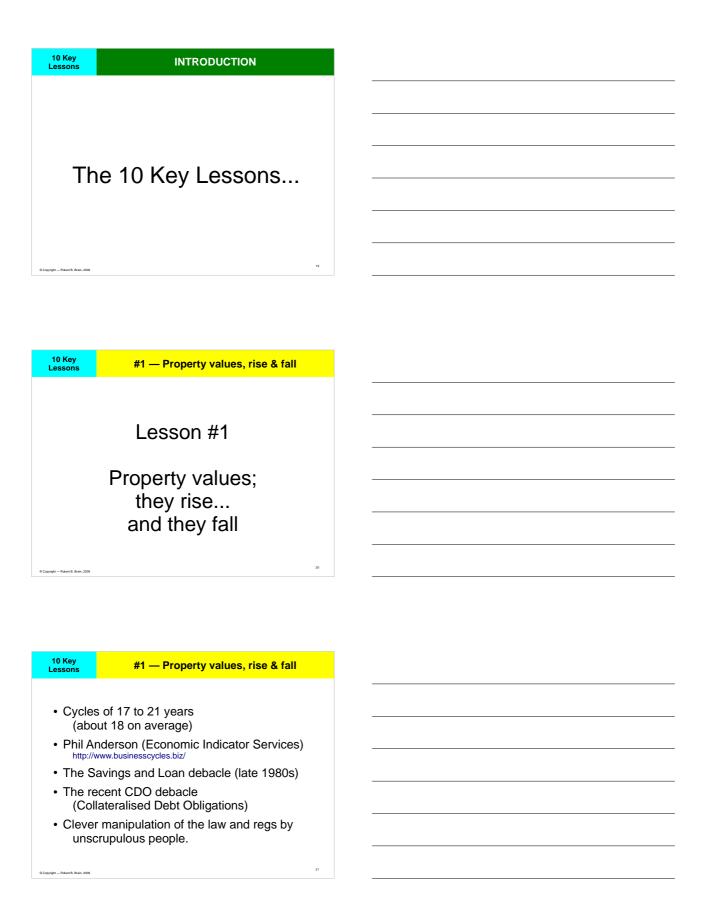




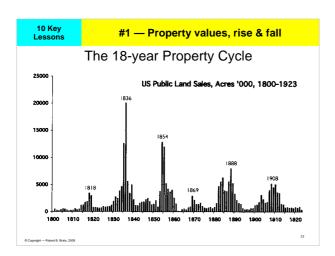







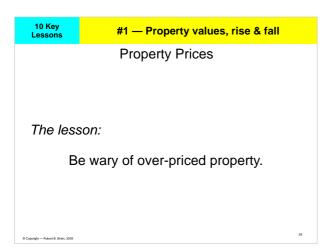










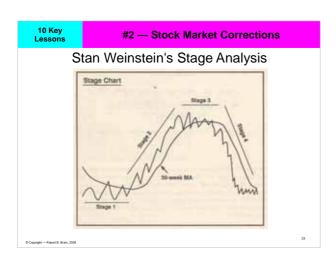


Lesson #2

Market Corrections

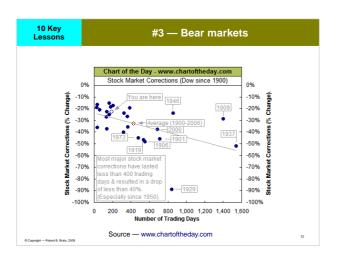
How often?
How long?



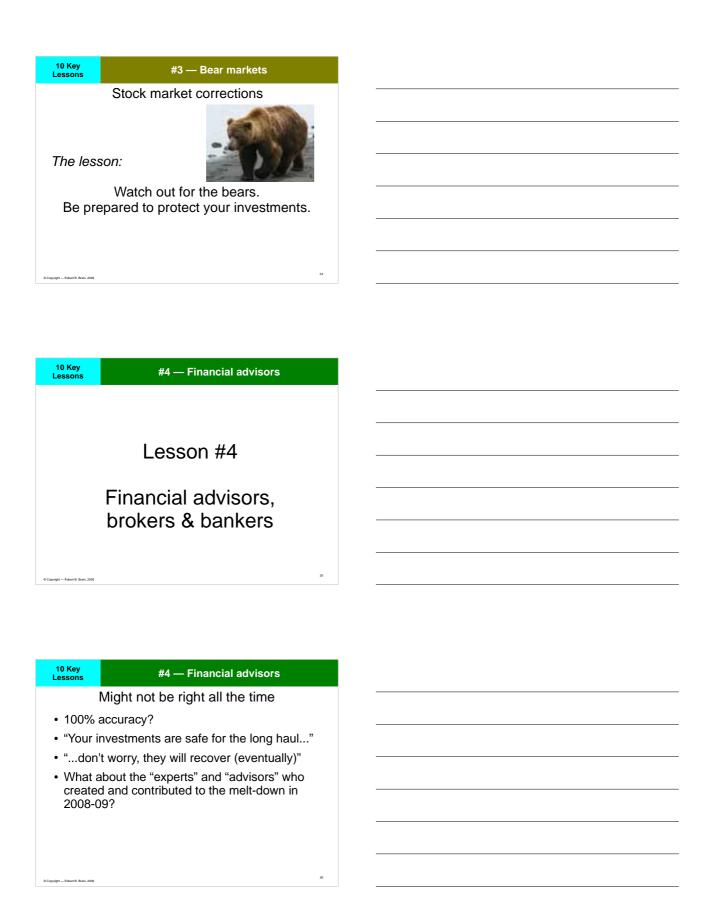


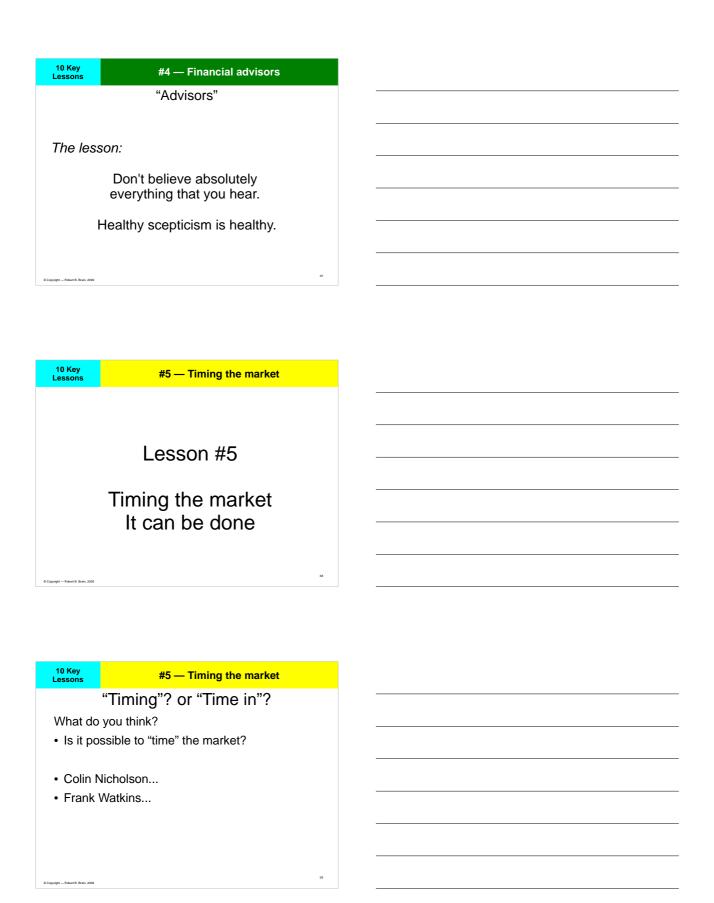


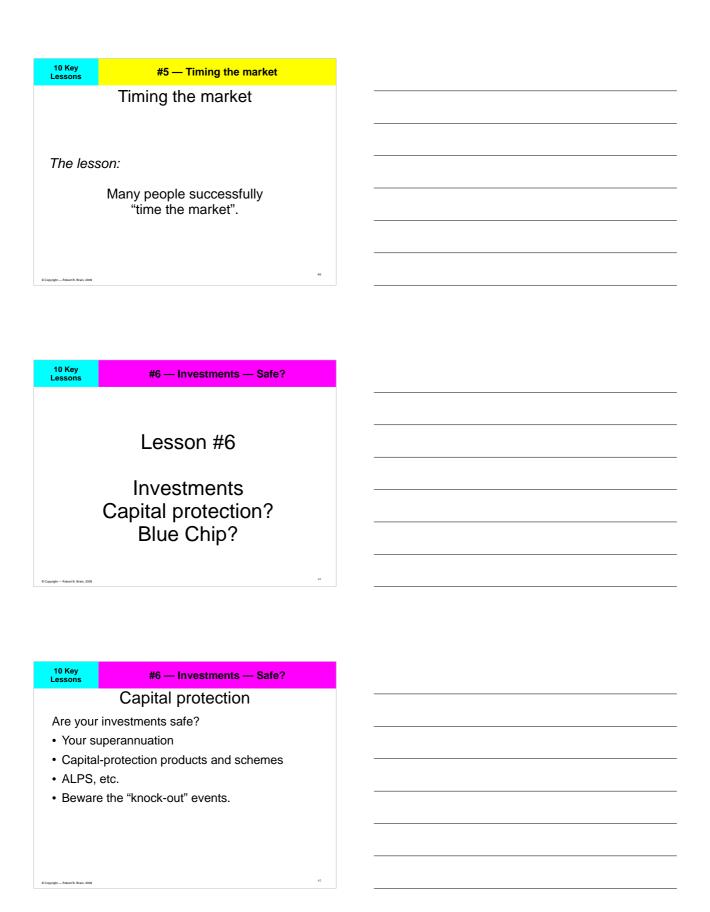


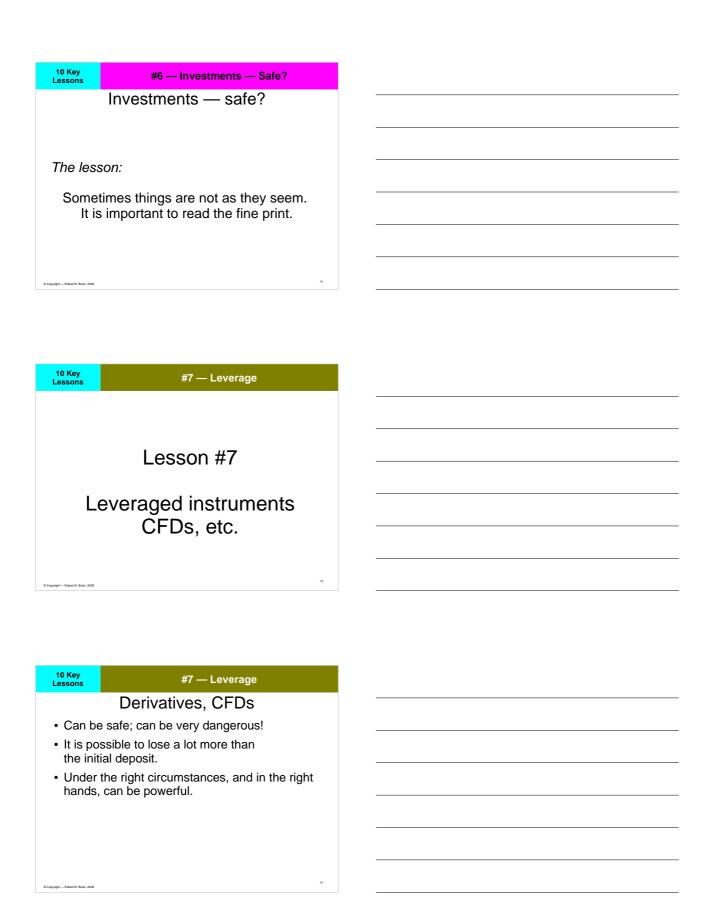


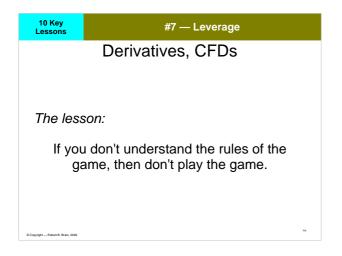
Au	stral	lian Bear M	arket Dura	tions
Start Da	ate	End Date	Duration (days)	Return
Jan 19	70	Nov 1971	686	-39.0
Jan 19	73	Sep 1974	620	-59.2
Nov 19	80	Jul 1982	598	-40.6
Aug 19	89	Jan 1991	505	-32.4
	01	Mar 2003	622	-22.0



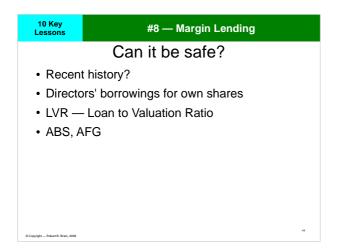


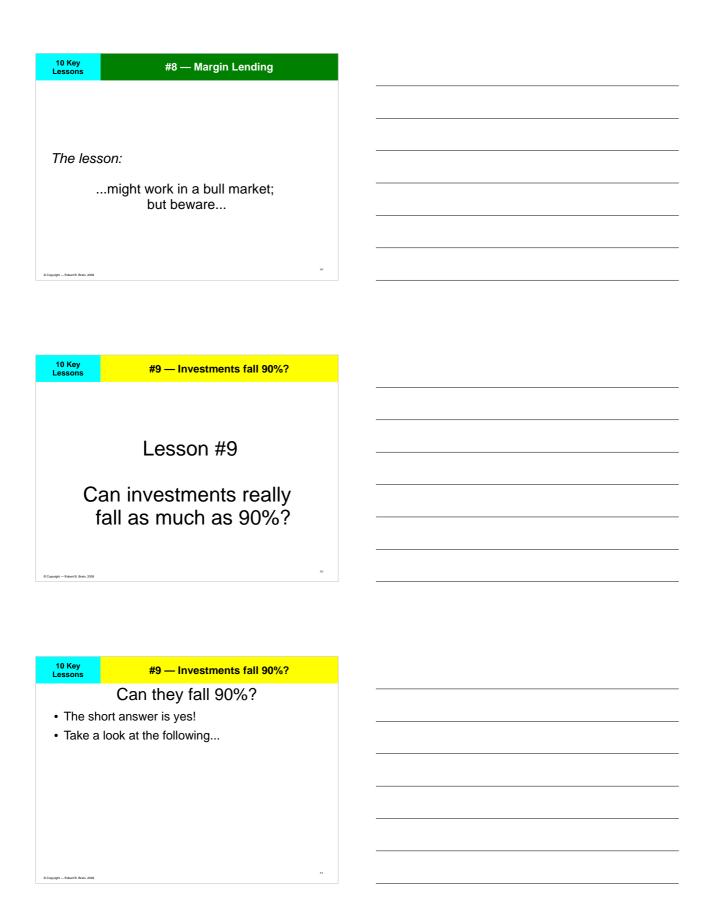






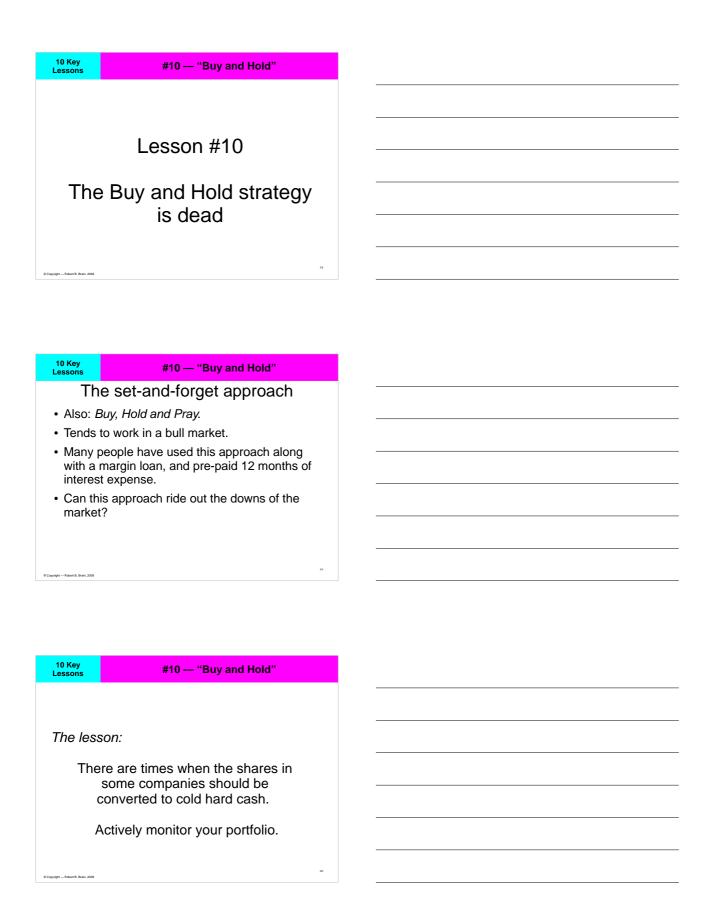





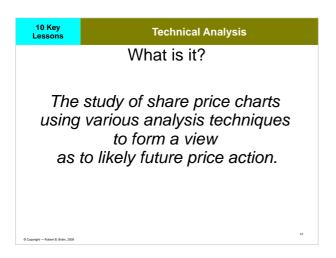


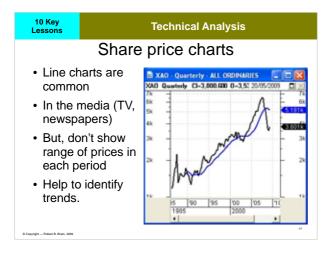
10 Key Lesson #9 — Investments fall 90%? Going...Going...Gone • TIM (Timbercorp) — 97%; May 2009 GTP (Great Southern P) — 96%; May 2009 ABS (A.B.C.Learning) — 92%; Aug 08 — trading halt and suspension AFG (Allco Finance) — 99%; Nov 08 Trading halt and voluntary administration BNB (Babcock & Brown) — 99%; Jan 09 suspended; Mar 09 voluntary administration CDR (Commander Comms) Aug 08 trading halt and voluntary administration • NLX (Nylex) — 97%; Feb 09 Trading halt and administration 10 Key Lessons #9 — Investments fall 90%? Fall > 60%• BSL (Blue Scope) — 78% AAX (Ausenco) — 89% • ABP (Abacus Prop) — 91% CEY (Centennial Coal) — • ALZ (Australand) — 91% • ANZ — 62% CGF (Challenger Fin) -84% • APN News Media — 83% CTX (Caltex) — 72% AWC (Alumina) — 84% FLT (Flight Centre) — 88% • AXA — 65% • BBG (Billabong) — 62% FXJ (Fairfax Media) — 82% BJT (Babcock and Brown Japan) — 90% HIL (Hills Indust.) — 79% HVN (Harvey Norm) — 72% · BKN (Bradken) 93% LEI (Leighton) — 71% ABC (Adel Brighton) — 62% AGO (Atlas Iron) - 88% * - Blue Chip stocks 10 Key Lessons #9 — Investments fall 90%? Fall between 50% and 60% • ASX — 58% CRG (Crane Group) — 58% · AWE (Australian Worldwide DJS (David Jones) — 57% Exploration) — 57% JBH (JB-HiFi) -- 52% * BHP — 55% NAB — 59% • CAB (Cabcharge) — 54% PRY (Primary Health) -* CBA — 58% 58% CPA (Commonwealth Property) — 56% • * QBE — 50% * - Blue Chip stocks

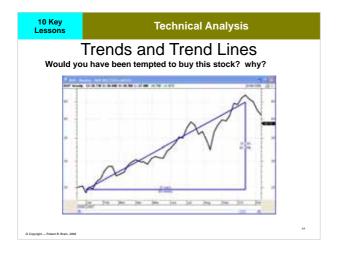
10 Key	#9 — Investments fall 90%?	
Lessons	Fall < 50%	
 * TLS (Telst 	or) — 48% I) — 42% lear) — 40% nscope) — 30%	
* — Blue Chip stocks		
© Copyright — Robert B. Brain, 2009	55	
10 Key Lessons	#9 — Investments fall 90%?	
	Blue chip stocks?	
"Blue Chip" definition:		
known for	ually highly valued, in a major company its ability to <u>make profits</u> in good times ind with reduced risk of default.	
(from www.asx.com.au)		
Can they fa	ıll this much as well?	
© Copyright — Robert B. Brain, 2009	56	
40 //		
10 Key Lessons	#9 — Investments fall 90%?	
The lesso	n:	
	e care with your investments (even Blue Chip stocks),	
aı	nd sell the bad performers.	
	37	
© Copyright — Robert B. Brain, 2009		

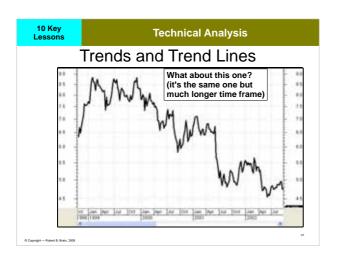


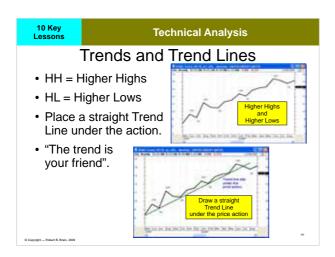




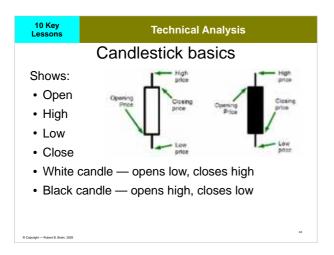









The Moving Average (MA) Is common on charts in the media. AFR shows 60 day MA This chart shows 14 period SMA



Support and Resistance A very basic and important tool for interpreting price charts – used by many professional traders Generally a horizontal line (can be a "zone") Support – above which the price moves up and down, bouncing up off the line (like a floor) Resistance – below which the price moves up to the line and retreats below it again (ceiling) Indicates emotion and psychology in the market.






10 Key Lessons	Before trading!	
	Stop!	
	Before you start trading	
	Start trading	
© Copyright — Robert B. Brain, 2009		72

10 Key Lessons Before trading...! Some key tips · Stop loss positions • Trading Plan • Trading Strategy / Strategies • Trading Journal and Diary • Money Management strategy • Can you cope with the emotion? 10 Key Lessons What Next? Take no action? What to do next? 10 Key Lessons What Next? Some choices: (a) Take no action. (b) Learn more...how it operates (c) Learn more...why it behaves (d) Start monitoring the market periodically (e) Leave super as it is? or consider re-weighting (f) Take a more active role with investing.

10 Ke Lesso	ey ne	What Next?
Lesso	115	Possible action points
(a)	Lear	n more about the market
(b) Learn how to identify trends		
(c) Learn how to interpret price charts		
(d) Learn more about candlesticks and patterns		
(e)	Lear Trad	n more about Trading Plans and ing Strategies
		vou suitable to be a "trader"? n an end-of-week trader)
© Copyright — Robert	B. Brain, 2009	76
10 Ke	ev	Miles Alexand
Lesso	ns	What Next?
(-)		lore information and help
		A (Australian nical Analysts Assoc.) www.ataa.com.au
(b)	Spec	cialist books:
	Educ (ask	cated Investor bookshop for Robert's discount)
(c)	Sem	inars and workshops and Brainy's
	eNev	wsletters and Tip Sheets and resources e web: www.robertbrain.com
		r trainers, educators and
		ce providers.
© Copyright — Robert	B. Brain, 2009	η
10 Ke Lesso		Summary & Wrap up
		In closing
• W	'e ha	ve looked at some background behind
the Global Financial Crisis (GFC).		
The 10 Key Lessons from the GFC.		
		now wiser about ng going forward.
	. 55011	.5 59 .0



10 Key Lessons	Summary & Wrap up	
	Any Questions?	80
© Copyright — Robert B. Brain, 2009		

* Global Financial Crisis THE END
Please complete the Seminar Evaluation sheet. This is the end of the formal proceedings.
If you enjoyed this, please tell someone. If not, then please tell us.
Thank everybody for attending.

* Global Financial Crisis	
THE END	
THANK YOU	
(backup slides follow)	
82	