

9	Introduction	
The state of the s	About this material	
	presentation slides is based on a and a real attempt to harvest divid	
harvesting th	s from previous presentations on hat were presented to the ATAA 20) and to a KL workshop in 202	Melb
download the	ers of Brainy's Share Market Tool nese slides re detailed Speaker Notes from t box www.robertbrain.com/preser	the Share
8 Copyright 2022, Robert B. Brain-	- Brany's Share Market Toolbox - www.reterfram.com	3

# Introduction Introduction Many investors engage in: "blind" dividend harvesting The purchase of shares in a public company with the sole intention of profiting from the dividend, without due consideration for any capital loss. BUT there are traps! Introduction Dividend "principles" It is common for the share price to rally into the ex-div date, and then... To fall on the ex-div date by the amount of the dividend. BUT!! Is this information true and reliable?? © Copyright 2023, Robert B. Brain — Briany's Share Market Tourbox — securities Introduction Today's session All about dividends - dates, amounts, twice per year, where to find historic details, etc.; Dividend harvesting - What is it? and Why do people chase the dividends? Recap highlights from my 2019 research, and the real-life results of my (failed) attempts at dividend harvesting in early 2020; Searching for a strategy – exploring the share price performance around ex-div date; Highlight the dividend harvesting traps for the unwary; Don't forget the tax implications!

The state of the s	Introduction
	About Robert Brain
со	onsultant, educator and part-time* share trader web-based sharemarket-support business
as traine	ears experience Engineering Degree (structured thinking with an eye for charts and diagrams)
(slowly a	
(ATAA m	ie. technical analyst IIIATAA No AFS licensel (Can't give advice) support and tuition BullCharts software
to trader	rs and investors  (convenor Australian BullCharts User Group and authorised reseller
* - Not (after	yet enough capital to live off the proceeds of trading trading as a hobby until a career change in 2008).
ATAA	General Disclaimer
The AT	AA provides general material and information through presentations
technica	blications with the aims of promoting the theory and practice of al analysis and assisting its members to become more competent al analysts.
use and or comp does no recomm	sterial or information provided is made available for general personal deducation only. The ATAA makes no warranties as to the accuracy pleteness of any information provided. The information provided of constitute financial product advice. The ATAA makes no nendations to invest in any financial product nor to use any ar methods of investing.
It is stro before r The AT success	ongly recommended that you seek independent professional advice making any financial decision or proceeding with any investment. Ad directors, affiliates, officers, employees, agents, contractors, sors and assigns, will not accept any liability for any loss, damage or
The info	jury resulting from use of the information provided.  ormation provided may include views and statements of third parties not necessarily reflect the views of the ATAA. The ATAA has taken
all care informa respons	not necessarily tience use views on the ATAPA. The analysis taken to ensure that the material presented or published is based on tition from sources that are considered reliable but takes no sibility for the relevance and accuracy of this information. Further, sence of any third party material does not constitute an

# 1

#### Introduction

#### Important Notice — No Advice!

- · This presentation does not include any advice.
- For proper advice, your personal financial situation needs to be considered.
- This presentation is pure education, only for your general awareness.
- There are no recommendations to take any action, or to invest any money in any way.
- Always consult a properly licensed advisor before making investment decisions.

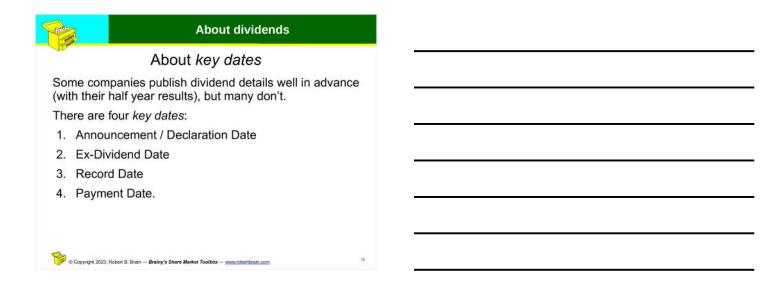
9	2	B Dayrige 2022, Robert B. Brain — Breiny's Share Market Toolbox — www.interferancom
Ų	30	B Dopyright 2023; Robert B. Brain — Brainy's Share Market Toolbox — www.rebertrain.com









(	(c)	Copyrigh	nt June	2023.	Robert B	Brain





	About dividends	
	About key dates	
	Let's see some samples	
© Copyright 200	23, Robert B. Brain — <b>Brainy's Share Market Toolbox</b> — <u>www.tobertbrain.com</u>	94


3				Abou	ıt dividen	ds	
T.			"K	ey dat	es"		
Some co							
vell in ac	dvance	; bı	ıt man	y don't:			
190	1,,,,,,,,,,,,,,,,,,,,,,,,,,,,,,,,,,,,,,	4					I m Er
N	ARG NewsD News Services	sk		Search for ARC		100	Symbol V
IN ID	ALCOHOL: NAME OF STREET		V	Date:	DD/MM/now only market sens	Py By	
N	News Services Dividends Auto refres	1	nfo	Date:		Py By	Symbol
N C	Pews Services Dividends Auto refres Date 1 3/09/2019 0	ime I	rifo App 3B -	Date: S	now only market sens Headline stment Plan allotmen	By YYYY itive articles	Symbol V Search
13 28	Pews Services Dividends Auto refres  Date 1 3/09/2019 0 9/08/2019 1	ime f	fo App 3B -	Date: S Dividend Reinve	now only market sens Headline stment Plan allotmen ution - ARG	By YYYY itive articles	Symbol V Search
13 25 29	Pews Services Dividends Auto refres  Date 1 3/09/2019 0 9/08/2019 1 9/08/2019 1	ime I	nfo App 38 -	Dividend Reinve	now only market sens Headline stment Plan allotmen ution - ARG	By YYYY itive articles	Symbol V Search
13 25 29	Pews Services Dividends Auto refres  Date 1 3/09/2019 0 9/08/2019 1 9/08/2019 1 2/08/2019 1	ime   Ii	App 3B - D Update - D Onvidend	Date:  Dividend Reinve Dividend/Distrib for final divider Distribution - A	now only market sens Headline stment Plan allotmen ution - ARG	By YYYY itive articles	Symbol V Search

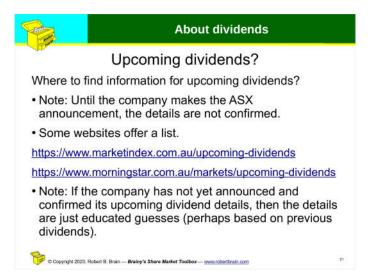


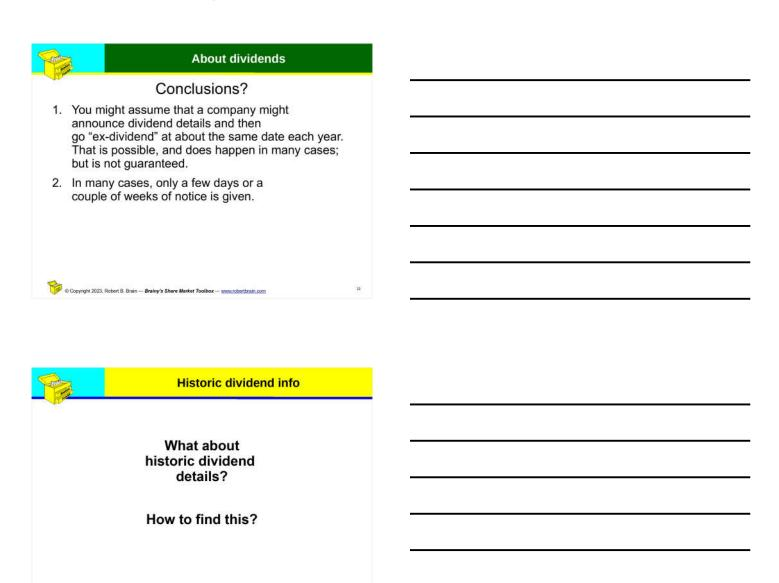








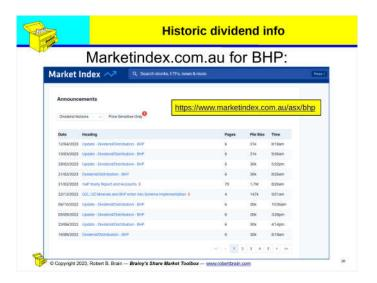


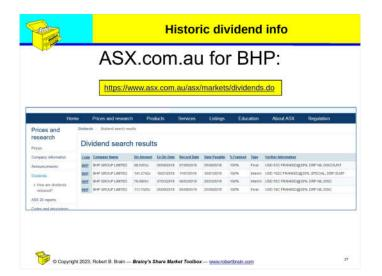


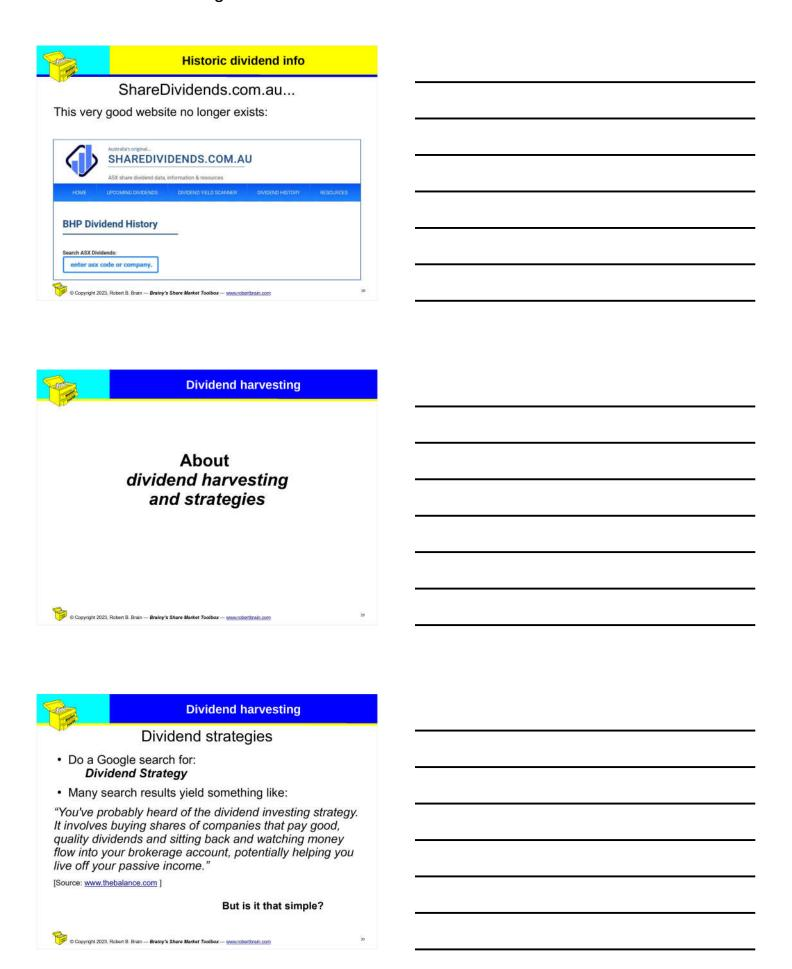
PROPERTY		Historic dividend info								
Specific company's own website										
eg. Co	ommbank	(CBA):								
Dividend h	istory									
Dividend firstory of Cu	mmonwealth Bank fully pa	ed ordinary shares.								
Half year ended	Dividend per share (AUD)	Payment date	Australian franking level	NZ imputation credit per share (NZD)	DRP price (AUD)	ASX announcement				
31/12/2022	\$2.10	30/03/2023	Fully tranked	\$0.10	\$97.37	27/03/2023				
30/06/2022	\$2.10	29/09/2022	Fully franked	80 10	\$96.44	19/09/2022				
31/12/2021	\$1.75	30/03/2022	Fully franked	\$0.10	\$97.95	21/03/2022				
30/06/2021	\$2.00	29/09/2021	Fully franked	80.10	\$101.00	17/00/2021				
31/12/2020	\$1.50	30/03/2021	Fully franked	\$0.10	\$85.25	10/03/2021				

© Copyright 2023, Robert B. Brain — Brainy's Share Market Toolbox — www.robertbrain.com











# My research and 2020 experience My 2014 Banks Research In 2014, I researched share price performance of the Big Four banks for the ASX Investor Update newsletter: The share price of the big four banks typically rallies over 4 to 6 weeks before going ex-dividend; The share price typically tanks a few days before going ex-dividend; In 2022 and 2023, the same observations occurred; Let's view the charts...





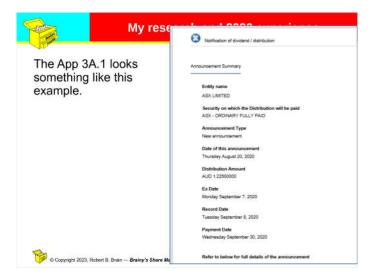


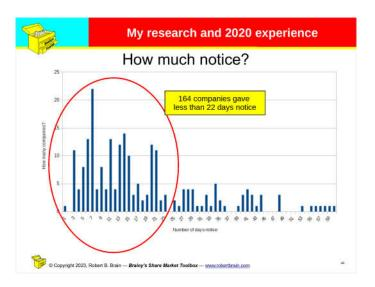


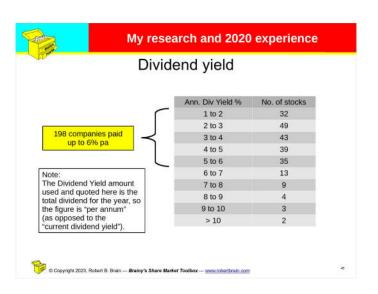
Fee	My research and 2020 experie	nce
	Big banks conclusions	
	Attempting short term dividend harvesting off the big four banks is very dangerous.	
© Copyright 2023	. Robert B. Brain — <i>Brainy's Share Market Toolbox</i> — www.robertbrain.com	20

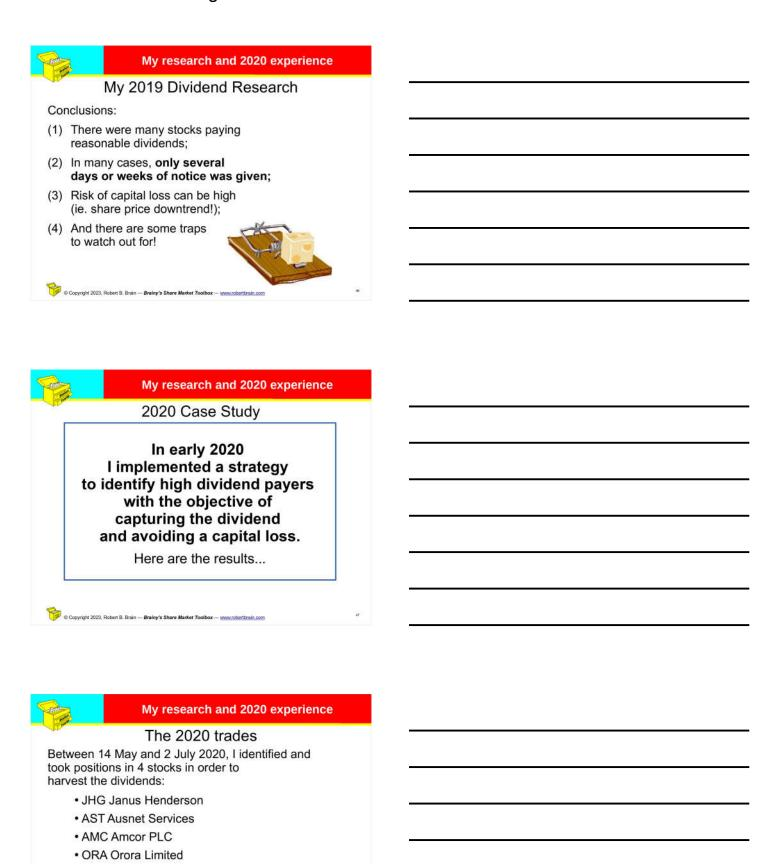
# My research and 2020 experience My 2019 Dividend Research I studied dividends in 2H 2019, and I reported the details and research conclusions in my January 2020 presentation to ATAA Melbourne: · Not as simple as some people make out; · Useful dividend information is not that easy to get; · On the ex-dividend date, share prices did NOT generally fall by the amount of the dividend; · The deep-pocketed players seem to play "games"; · A dividend harvesting strategy may not be as straightforward as we think. The slides and recording of that session are in the ATAA Contribution Library © Copyright 2023, Robert B. Brain - Brainy's Share Market Toolbox My research and 2020 experience My 2019 Dividend Research For the August 2019 dividend season (actually 9 July to 5 December 2019): • This dividend season ran for about 5 months! · A study of dividend details for 537 companies; Only for my "liquid" stocks (ie. medium to large cap stocks which are trading frequently on the market). © Copyright 2023, Robert B. Brain — Brainy's Share Market Toolbox — Www.robertbrain.com My research and 2020 experience My 2019 Dividend Research When announcing dividend details, how much notice did they give? • Of 537 stocks, 229 paid reasonable dividends · Only 12 of these stocks gave advance notice with a "special, custom announcement" (ie. many weeks prior) · And 217 only gave the standard, required "ASX announcement" (a pro forma - Appendix 3A.1 document, as required by ASX listing Rule 3.21, not less than 4 business days before the intended Record Date).

© Copyright 2023, Robert B. Brain — Brainy's Share Market Toolbox — www.robertbrain.com



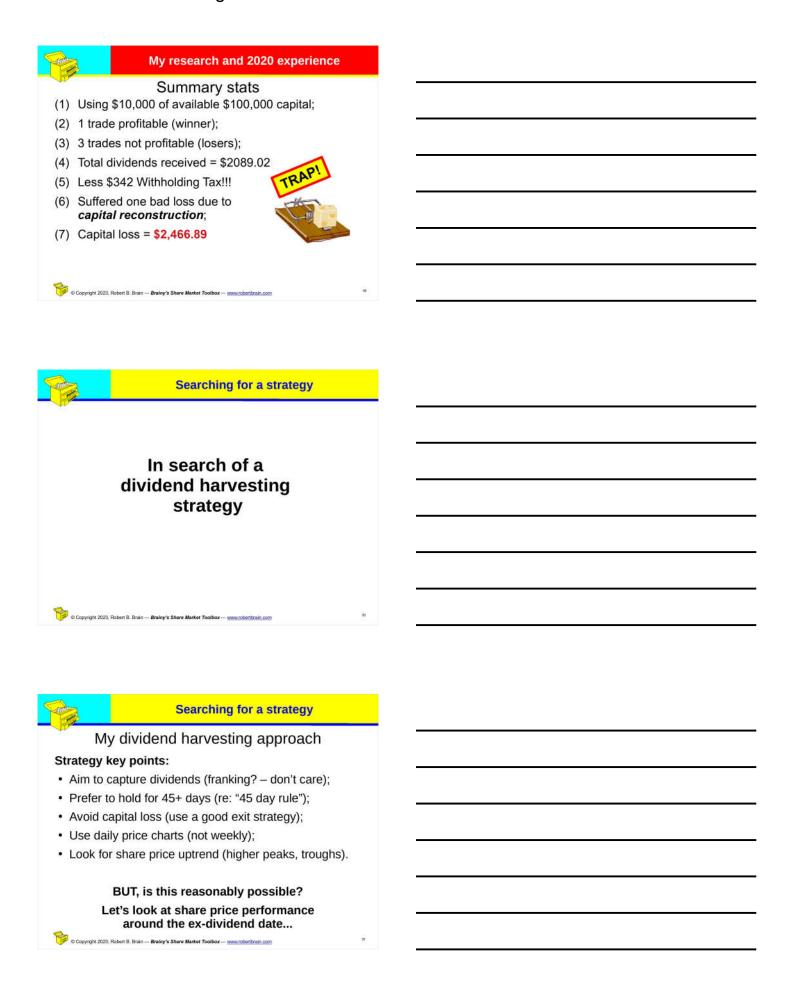






(1) All positions were closed within weeks;(2) Used discretionary criteria for Go-NoGo.

© Copyright 2023, Robert B. Brain — Brainy's Share Market Toolbox — www.robertbrain.com





















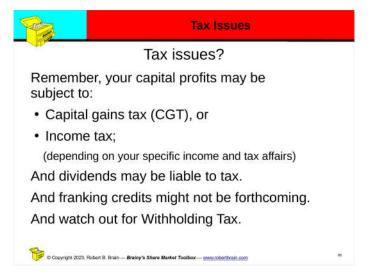


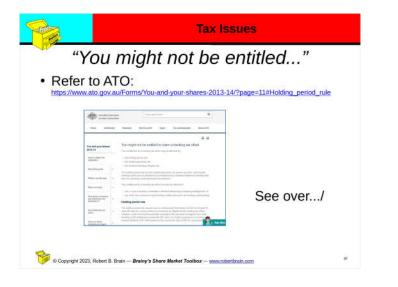


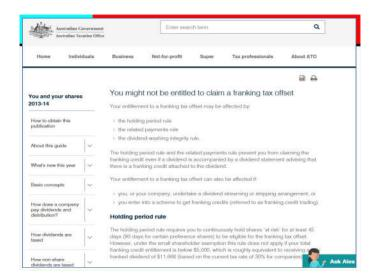













TO THE REAL PROPERTY.	Outled I' with Thirth
	Tax complications
	tion is impacted by "the 45-day rule", then to hold for 45 days*
date	e the date that is 45 days <b>BEFORE</b> the ex-div an buy before that date and hold until ex-div;
	e the date 45 days AFTER the ex-div date so buy just before ex-div date
* – Note that y	ou might NOT be impacted, so seek tax advice.

# References Morning star - https://www.morningstar.com.au/Stocks/UpcomingDividends Market Index - https://www.marketindex.com.au/upcoming-dividends · ATO and tax implications https://www.ato.gov.au/Forms/You-and-your-shares-2013-14/?page=11#Holding\_period\_rule · Shopping for shares (Tracey Edwards): - https://shoppingforshares.com/dividend-stripping-strategy/ © Copyright 2023, Robert B. Brain — Brainy's Share Market Toolbox — www.robertbrain.com SUMMARY My conclusions For dividend harvesting activity: · Scan the market every week, and mid-week; Check out the actual dividend per share for the current period, versus the 12 month period; • Double check the Dividend Yield calculation. Is it per annum or half year?



Do you only want franked dividends? Check it!
Avoid capital reconstructions at all costs;
Do check on company announcement details

When reviewing price charts, are you seeing

in case of "hidden" news;

"adjusted data", or not?

