















Free	Brainy's Share Market Toolbox
	Blue Chips?
	At least 36 well-known blue chips fell more than 50% during the GFC, and 3 years later most were still below their highs of FOUR years prior.
	See more details:
	www.robertbrain.com/bluechip
	8 Capengle 201-32 Holes S. Soan — Greiny's Stern Market Tracking — <u>page admittant tracking</u>



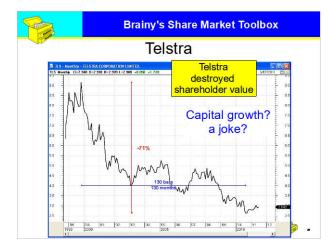


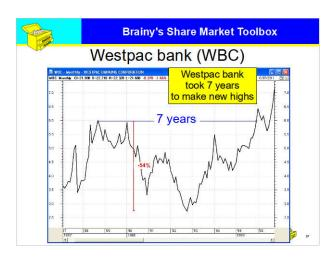


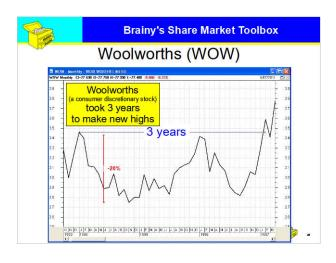


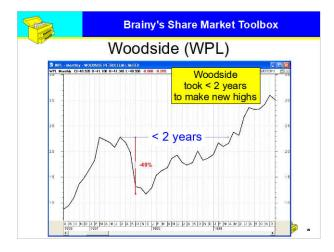






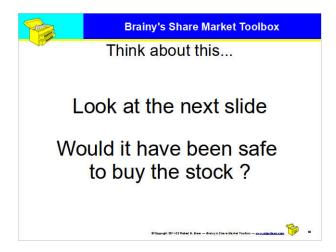












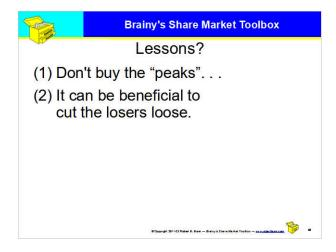




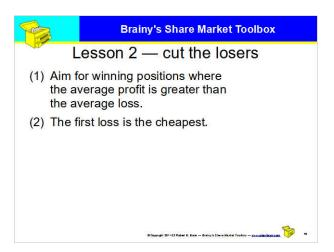


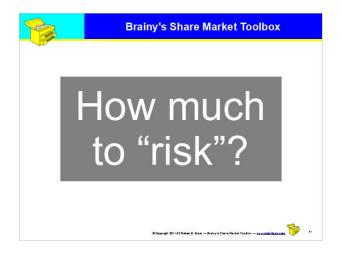














Brainy's Share Market Toolbox

Consider this example: ...

• Portfolio value = \$100,000 (cash + shares)

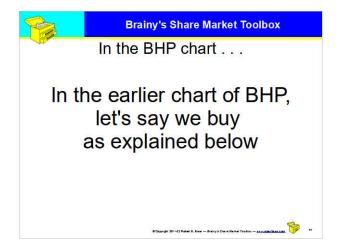
• Aim for 10 positions ~ \$10,000 each

• Exit Criteria:If any one position
falls by \$1,000 we sell it.

• Note: \$1,000 = 1% of today's portfolio value.
Is this acceptable? →

Amount at Risk (per position) = \$1,000

Could we sleep at night with this?

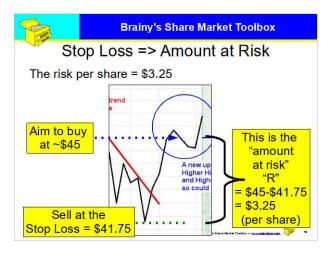


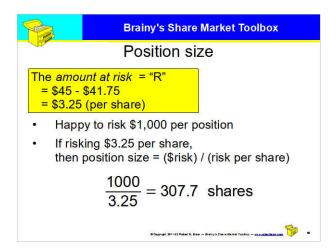


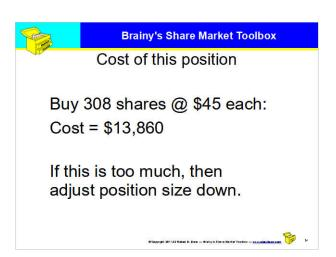






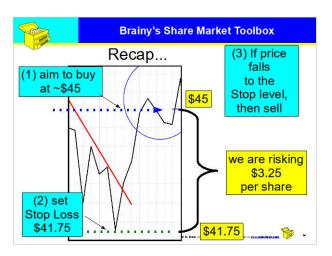






	Brainy's Share Market Toolbox	
	Pause to reflect	
Could we sleep at night with investments like this?		
With 1% of capital "at risk"?		

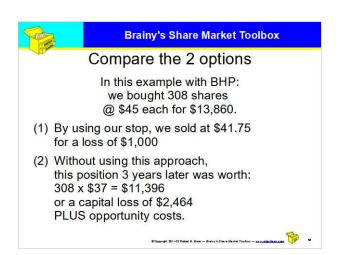




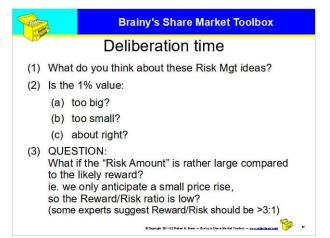


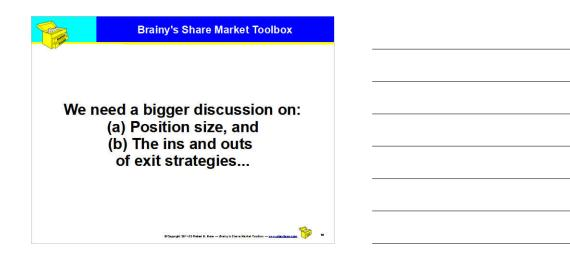


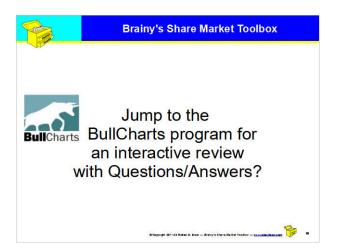














	Summary & Wrap up
	Thank You :-)
- <u>w</u> - Lo - In - W	Share Market Toolbox www.robertbrain.com bads of eBook (PDF) Articles fo: share market, charting, BullCharts leekly Market Updates and Watch List wonthly e-Newsletters
	oftware – BullCharts pertbrain.com/bullcharts/
	act details: web site above, e: 0438 355 910
See free	e stuff here: www.robertbrain.com/free



