Trading/Investing Strategies

Dividend Harvesting

Robert Brain November 2019

(Brainy's Share Market Toolbox)



Version



Introduction

Investing in dividends?
Is it easy?
Is it straight forward?
Are there any catches?



© Copyright 2019 Robert B, Brain — BrainV's Share Market Toolbox — www.robenbrain.com

Dividend Harvesting

Isn't it simple?


Can we not:-

- ...find a list of good dividend payers?
- ...buy-and-hold the stock for years?
- ...easily find the ex-div dates?
- ...follow the published dividend strategies?
- Easy! Isn't it??





Session purpose Share some observations about dividends and share price performance — they might be surprising! Explain some of the key details about dividends Show some example share price charts Refute the claims about simple dividend strategies Explain how to find relevant details about dividends.





Dividend Harvesting

Important Notice — No Advice!

- This presentation does not include any advice.
- For proper advice, your personal financial situation needs to be considered.
- This presentation is pure education, only for your general awareness.



- There are no recommendations to take any action, or to invest any money in any way.
- Always consult a properly licensed advisor before making investment decisions.





Quick questions possible Please ask questions. Let's discuss details. Any price charts prepared with BullCharts software. Every chart tells a story. It pays to understand the stories in the charts.

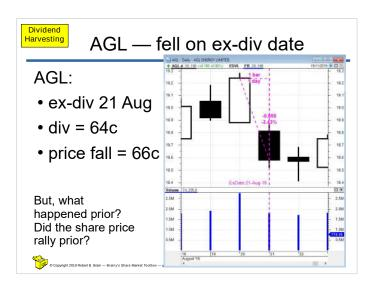
www.bullcharts.com.au

c)	Copyright	t 2019,	Robert B.	Brair

BullCharts

Dividend payers Some companies pay dividends year after year, fairly reliably • Find a list with internet search? (eg. Google) Dividend Harvesting Dividend strategies • Do a Google search for: **Dividend Strategy** Many search results yield something like: "You've probably heard of the dividend investing strategy. It involves buying shares of companies that pay good, quality dividends and sitting back and watching money flow into your brokerage account, potentially helping you live off your passive income." [Source: www.thebalance.com] But is it that simple? © Copyright 2019 Robert B. Brain — Brainy's Share Market Toolbox — www.robertbrain.com Dividend Harvesting Dividend "principles" • It is common for the share price to rally into the ex-div date, and then... To fall on the ex-div date by the amount of the dividend. BUT!!

Is this information true and reliable??

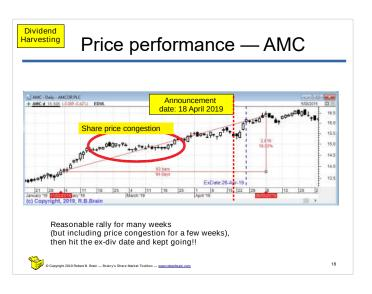




Price performance			
What do we think about that?	ž.		
AGL +**+**			
Let's view more example price charts	S :		
• DJW, AMC, MQG			
• CBA, BHP, AWC			
© Copyright 2019 Robert B. Brain — Brainy's Share Market Toolbox — <u>was roberthale com</u>	15		

Price performance On the following price charts, look for: • Share price rallying into the ex-div date; • A share price fall on the ex-div date that is the same as the value of the dividend.













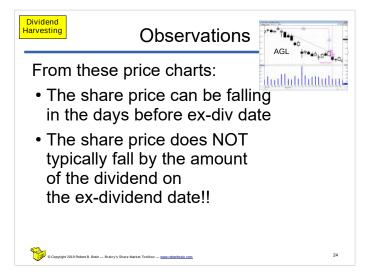
What about the "principles"

So, is there much truth in this:

• Common for the share price to rally into the ex-div date, and then...

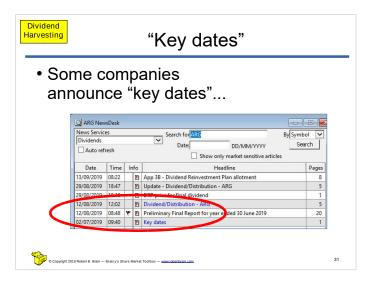
• To fall on the ex-div date by the amount of the dividend.


Does it happen much?




Published strategies So, what do we think about the "published" and promoted dividend strategies? That is: Buy and hold and take the div, OR Buy before the div to take the dividend and maybe sell sometime after if we need to. Dividend Harvesting Realistic strategies There are at least two possible and realistic strategies: Buy in advance and hold for the *dividend*, or Might this • Buy in advance so as to work? profit from the *capital gain*. And many of us will remember to rely on a good *Exit Strategy* to protect capital!! © Copyright 2019 Robert B. Brain — Brainy's Share Market Toolbox — www.robertbrain.com Dividend Harvesting About dividends Let's talk about the key details to do with dividends...


About dividends • A dividend is paid out from company profit (usually) Many companies pay half-yearly Some companies pay, and some don't • The amount and timing of dividends can change over time Amount and timing details are announced at varying dates/times. Dividend Harvesting About key dates Some companies publish "key dates" well in advance Announcement / Declaration Date Ex-Dividend Date Record Date Payment Date. © Copyright 2019 Robert B. Brain — Brainy's Share Market Toolbox — www.robertbrain.com Dividend Harvesting About key dates Let's see some samples... What about tax implications? See sparse comments below














Conclusions? • You might assume that a company might go "ex-dividend" at about the same date as last year. But will it? • We will know for sure when the official announcement is made, perhaps only a few days prior!!



Dividend research

Where to get useful information about dividends?

- www.ASX.com.au
- BullCharts:
 - The ASX announcements (News Search)
 - Menu option:

Actions > Reports > Upcoming Dividends

Various information websites...



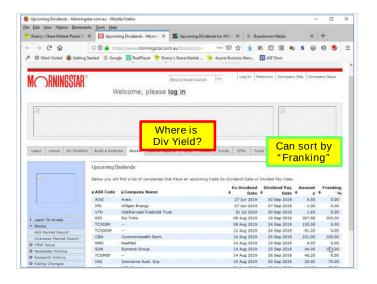
Dividend Harvesting

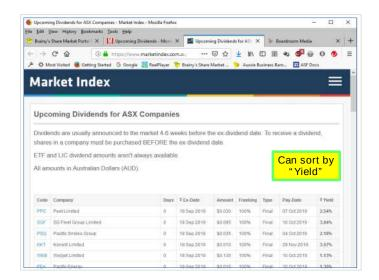
Dividend research

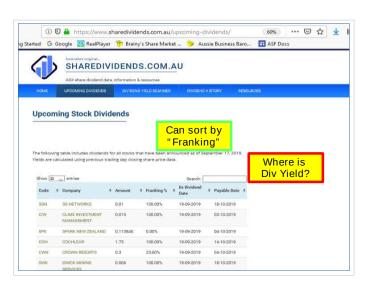
List of stocks at various websites:

- Morning star
 - https://www.morningstar.com.au/Stocks/UpcomingDividends
- Market Index
 - https://www.marketindex.com.au/upcoming-dividends
- Share Dividends
 - https://www.sharedividends.com.au/upcoming-dividends/
- Dividend Harvester
 - https://www.dividendharvester.com.au/









Problems

- 1)Remember that companies may not announce the concise dividend payment details until close to the date
- 2)Most available dividend information is limited to the "latest" dividend payment, or the "next" payment IFF it is due very soon
- 3)Not easy to find complete information.



© Copyright 2019 Robert B. Brain — Brainy's Share Market Toolbox — www.rob

Dividend Harvesting

When is next div due?

If "current" div payments are not yet announced, how to estimate when the next div might be due?

- Check historical records to see when last paid (and previous dates)
- Add 6 months (~180 days) to the last ex-div date.



Dividend Harvesting

My Dividend Research

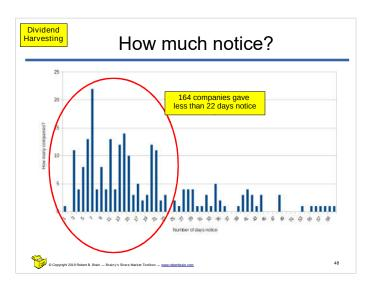
- In the August 2019 dividend season
- A study of dividend details for 537 companies
- 229 of these paid dividends.
- Only for my "liquid" stocks (ie. medium to large cap which are trading frequently on the market)

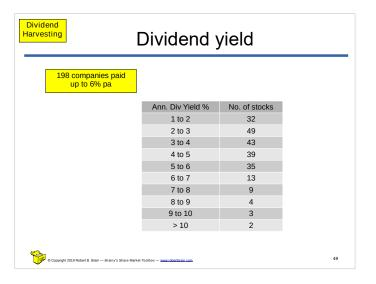



D Copyright 2019 Robert B. Brain — Brainy's Share Market Toolbox — www.robert

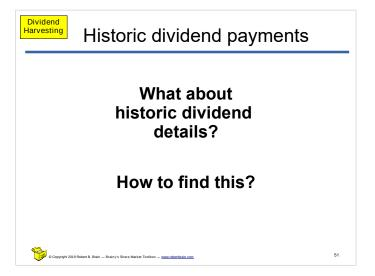
Research statistics • 537 stocks • 229 of these paid dividends • First ex-dividend date: 9 July 2019 • Last ex-dividend date: 5 Dec 2019 • That is, dividend paying season ran for about 5 months!

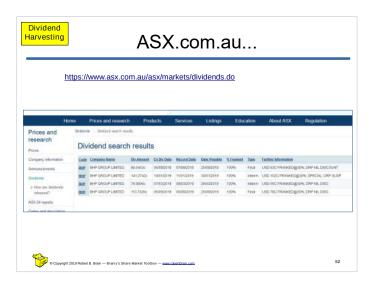
When did they announce? Of 537 stocks 12 of these stocks gave advance notice with special announcements (ie. many weeks prior) 217 only gave the standard, required ASX announcements.

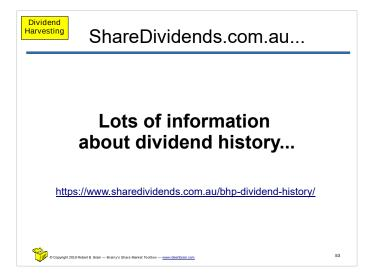




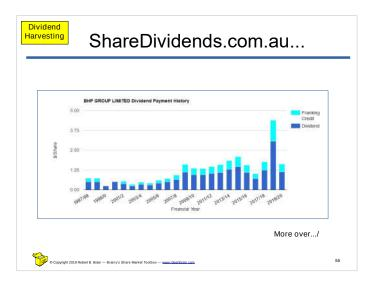


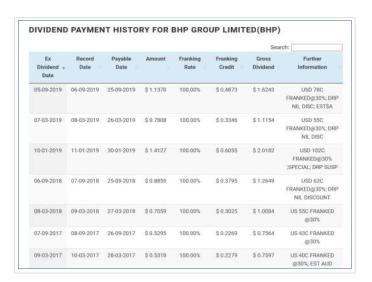





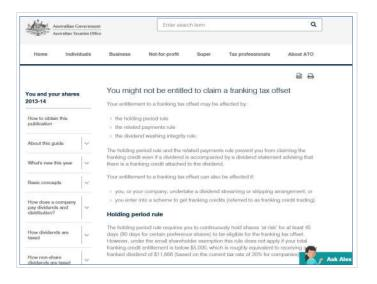


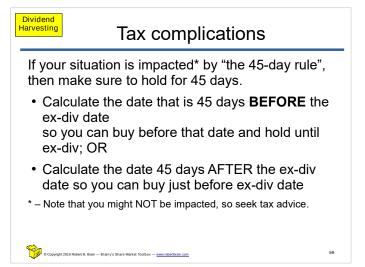












My strategy thoughts Could look at the share price months in advance; but dividend details might not be known for a long time; Dividend yield? — Might change until the details are announced; Be mindful of the Dividend Yield. Many investors will NOT chase a value less than about 4%.

Dividend Harvesting • In

My strategy thoughts #2

- In the approach to Dividend Season, run a weekly BullCharts scan (on weekly price data) in search of dividend details;
- Sort the scan by "ex-div date";
- For any companies whose details are not yet known, take the last ex-div date and add about 6 months to find approx expected ex-div date.



61



My BullCharts scan (wkly)

- Show the Symbol and Security name; Show the Ex-dividend date; Show the Dividend payable date
- · Show the Current dividend amount (\$.c)
- Show the Total dividend per share (pa) The total of the interim and final dividend amounts.
- Show the **Dividend yield** (%pa) The total dividend per share divided by the latest end-of-day share price.
- Show the % Franked The franking amount (%)
- Show the **PE Ratio** The latest Price/Earnings Ratio calculated using the latest end-of-day share price and the last (historic) earnings estimate (which will usually change only 6-monthly).
- Show the ${\bf Latest\ end-of-day\ share\ price};$ Show the ${\bf Market\ cap\ (in\ millions)}$
- Calculate the share price rate of change The percentage change in the 30-week Exponential Moving Average (EMA) of the share price over the last 3 weeks. To indicate the approximate change in share price over the previous 3 weeks, for comparison of one company's recent share price performance to another.
- Calculate the ex-dividend date less 45 days To indicate the approximate start of the Holding Period for a possible disposal at about the ex-dividend date.
- Calculate the ex-dividend date plus 45 days To indicate the approximate end of the Holding Period for a
 possible purchase at about the ex-dividend date.
- Calculate the ex-dividend date plus 180 days This date might be useful for the stocks where the next
 dividend payment details are not yet announced, as the last payment date plus 6 months might be a good
 indication of the next possible payment date.

© Copyright 2019 Robert B. Brain — Brainy's Share Market Toolbox — www.robertbrain.com

62

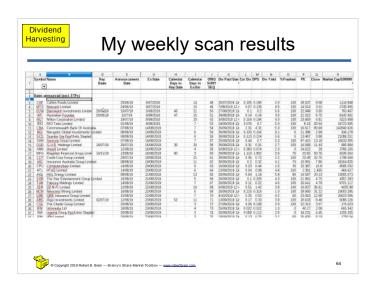


My BullCharts scan results


INCLUDE RESULTS HERE ***
 (see details over)

S	© Copyright 2019 Robert B. Brain — Brainy's Share Market Toolbox — www.robertbrain.com
18	© Copyright 2019 Robert B. Brain — Brainy's Share Market Toolbox — www.robertbrain.com

63







to interested people

My Share Market Toolbox web site:
 Toolbox Members receive weekly email with (charts) analysis of our market
 And there's lots more (stop loss, trends, etc...)

Register for free and not miss out.

Visit: <u>www.robertbrain.com</u>

© Copyright 2019 Robert B. Brain — Brainy's Share Market Toolibox — www.robertbrain.com

D Copyright 2019 Robert B. Brain — Brainy's Share Market Toolbox — www.robe



