Trading/Investing Strategies Dividend Harvesting

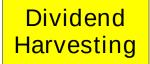
Robert Brain

September 2019 (Brainy's Share Market Toolbox)



opyright 2019 Robert B. Brain — Brainy's Share Market Toolbox — <u>www.robertbrain.com</u>

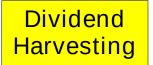
Version 1c



Introduction

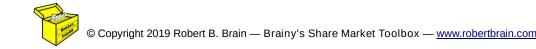
Investing in dividends? Is it easy? Is it straight forward? Are there any catches?

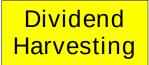




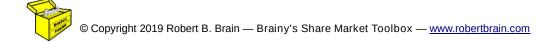
Can we not...

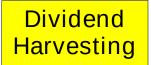
- ...find a list of good dividend payers?
- ...buy-and-hold the stock for years?
- ...easily find the ex-div dates?
- ...follow the published dividend strategies?



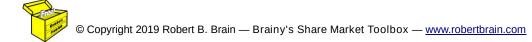


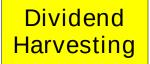
- To share some observations about dividends and share price performance they might be surprising!
- To show some examples (price charts)
- To refute the claims about simple dividend strategies
- To explain some of the key details about dividends
- To explain how to find out relevant details about dividends.





- Some companies pay dividends year after year, fairly reliably
- Find a list using Google.

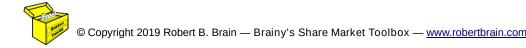


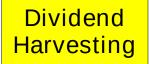


- Do a Google search for: *Dividend Strategy*.
- Many search results yield something like:

"You've probably heard of the dividend investing strategy. It involves buying shares of companies that pay good, quality dividends and sitting back and watching money flow into your brokerage account, potentially helping you live off your passive income."

[Source: www.thebalance.com]

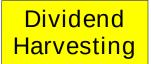




Dividend "principles"

- It is "common" for the share price to rally into the ex-div dat e, and then...
- To fall on the ex-div date by the amount of the dividend.

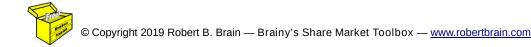
BUT!! Is this reliable information??



Price performance

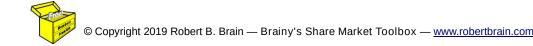
Let's view some sample charts:

- DJW, AMC, MQG
- CBA, BHP, AWC



On the following price charts, look for:

- Share price rallying into the ex-div date;
- A share price fall on the ex-div date that is the same as the value of the dividend.



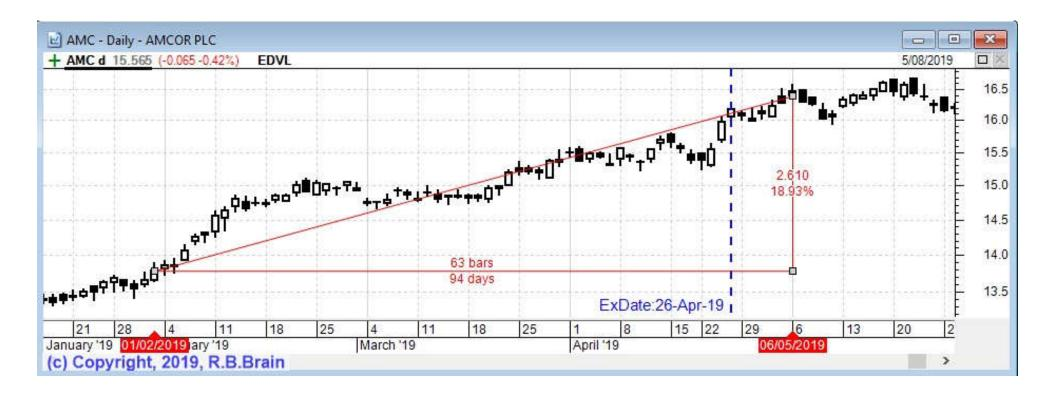
Price perf — DJW



Good rally for many weeks, then plateaued for a few days, then fell heavily into/before the ex-div date.

Dividend

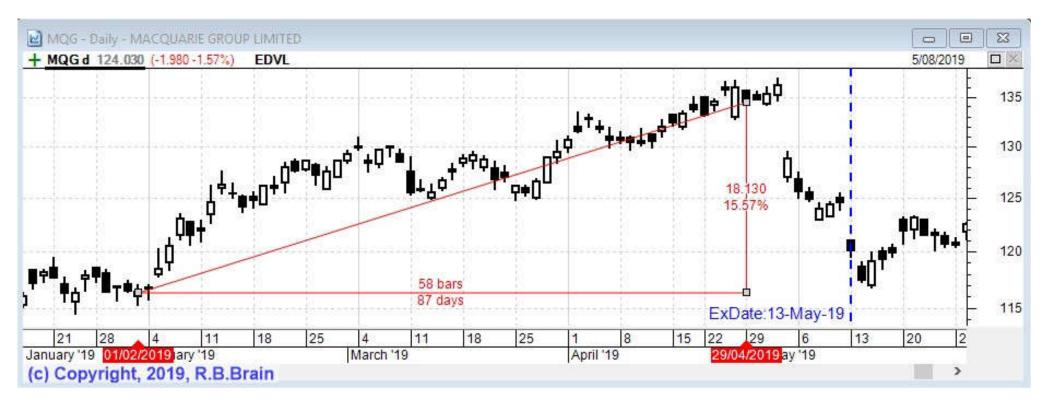
Price perf — AMC



Reasonable rally for many weeks (but including price congestion for a few weeks), then hit the ex-div date and kept going!!

Dividend

Price perf — MQG



Good rally for many weeks, then fell off a cliff before the ex-div date (question: was there an announcement that triggered this?

Dividend

Price perf — CBA



Price congestion for weeks, then crash into the ex-div date, followed by a strong rally!

Dividend

Price perf — BHP



Price congestion for weeks, then crash into the ex-div date, with a price rally starting a few days before.

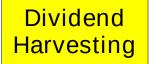
Dividend

Price perf — AWC



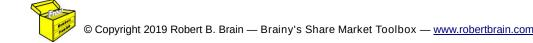
Downtrend into the ex-div date, followed by a strong rally!

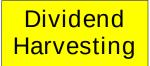
Dividend



From these price charts:

- The share price can be falling in the days before ex-div.
- The share price does NOT typically fall by the amount of the dividend on the ex-dividend date!!





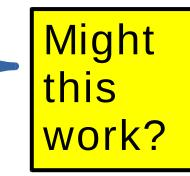
Published strategies

- So, based on the sample charts just shared, what do we think about the "published" and promoted dividend strategies?
- That is:
- Buy and hold and take the div, OR
- Buy before the div to take the div.

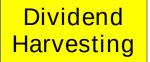


There are at least two possible and realistic strategies:

- Buy in advance and hold for the *dividend*, or
- Buy in advance so as to profit from the *capital gain*.

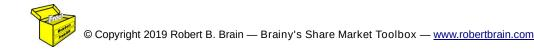


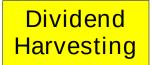
And many of us will remember to rely on a good *Exit Strategy* to protect capital!!



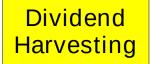
About dividends

Following are some of the key details about dividends





- A dividend is paid out from company profit (usually)
- Many companies pay half-yearly
- Some companies pay and some don't
- The amount and timing of dividends can change over time
- Amount and timing details are announced at varying dates/times.

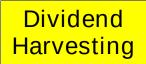


About key dates

- Announcement / Declaration Date
- Ex-Dividend Date
- Record Date
- Payment Date

Let's see some samples...

(What about tax implications? — not covered here today)

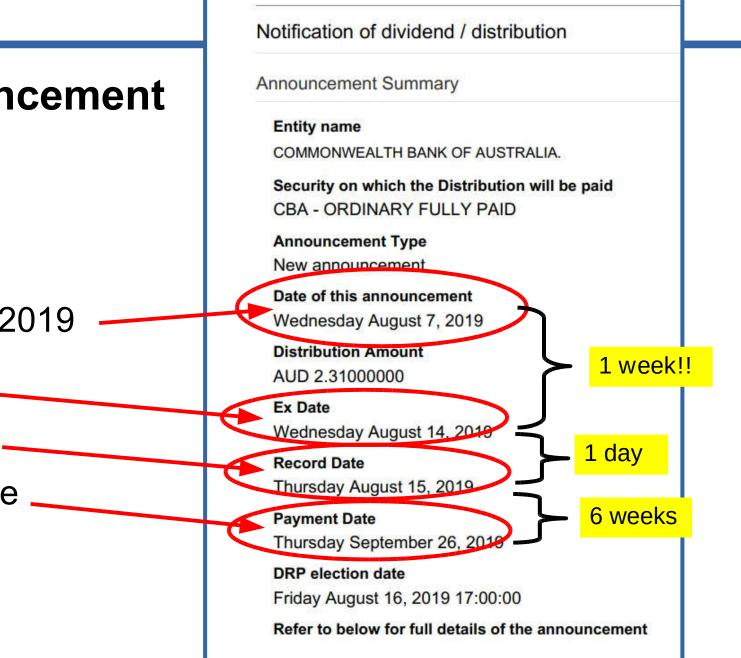


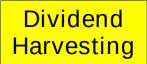
CBA announcement to the ASX

- on 7 August 2019
- Ex-date
- Record date
- Payment date



Notification of dividend / distribution



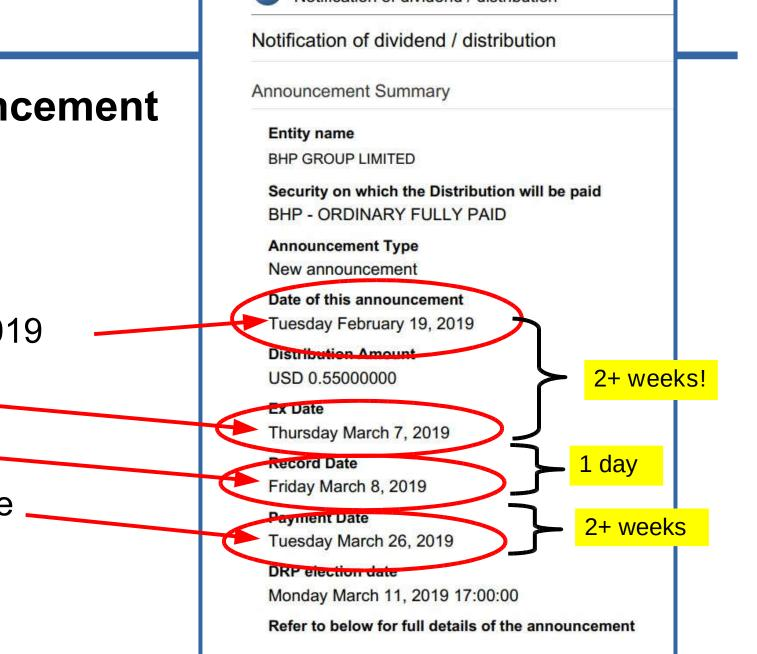


BHP announcement to the ASX

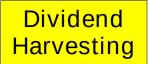
- on 19 Feb 2019
- Ex-date
- Record date
- Payment date



Notification of dividend / distribution







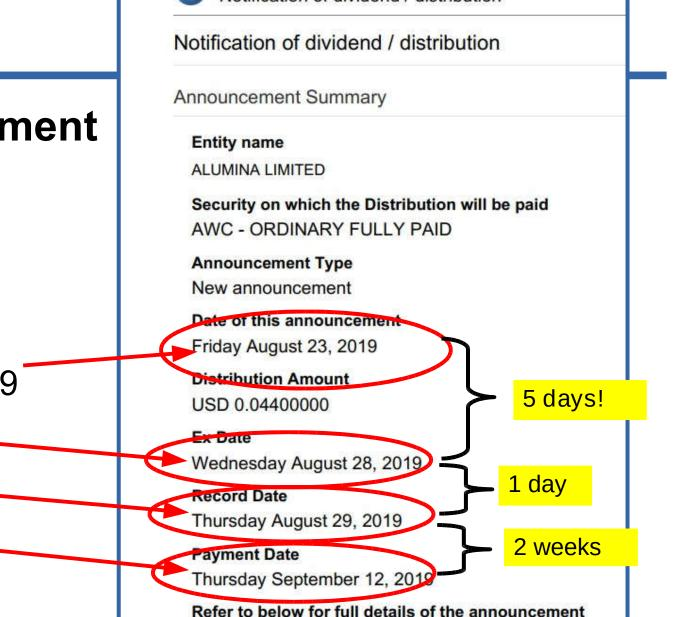
AWC announcement to the ASX



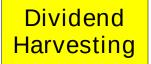
- Ex-date
- Record date
- Payment date ⁻



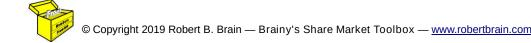
Notification of dividend / distribution




© Copyright 2019 Robert B. Brain — Brainy's Share Market Toolbox — <u>www.robertbrain.com</u>



- You might assume that a company might go "ex-dividend" at about the same date as last year. But will it?
- We will know for sure when the official announcement is made, perhaps only a few days prior!!






Dividend research

Where to get useful information about dividends?

- BullCharts:
 - The ASX announcements (News Search)
 - Menu option:
 Actions > Reports > Upcoming Dividends
- www.ASX.com.au
- Various information websites...



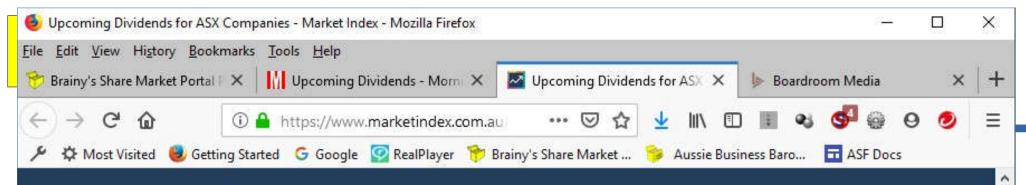
Dividend research

List of stocks at various websites:

- Morning star
 - https://www.morningstar.com.au/Stocks/UpcomingDividends
- Market Index
 - https://www.marketindex.com.au/upcoming-dividends
- Share Dividends
 - <u>https://www.sharedividends.com.au/upcoming-dividends/</u>
- Dividend Harvester
 - https://www.dividendharvester.com.au/

© Copyright 2019 Robert B. Brain — Brainy's Share Market Toolbox — <u>www.robertbrain.com</u>

| | star.com.au - Moz | illa Firefox | | ())) | - 🗆 |
|--|---|--|---|--|--|
| <u>E</u> dit <u>V</u> iew Hi <u>s</u> tory <u>B</u> ookma | arks <u>T</u> ools <u>H</u> elp | | | | |
| Brainy's Share Market Portal Pa | | | oom Media | × | + |
| -) → C' ŵ | 🕕 🗊 🗛 htt | ps://www.morningstar.com.au/Stocks/Upco 🛛 💀 🔽 🔟 | Image: Contract of the second seco | S | 0.0 |
| 2 · · · · · | | | | | u |
| 🎸 🍄 Most Visited 😻 Getting | Started G Goog | gle 💿 RealPlayer Brainy's Share Market 🎯 Aussie Business Baro 🖬 | ASF Docs | | |
| | | | | | |
| | | | | | |
| MORNINGSTAR | 8 | Stock/Fund Search Go Log In Premi | ium Company | y Site Comp | pany News |
| VIC JANNOJIAN | | Katego and Statego and State | | | |
| | W | /elcome, please log in | | | |
| | | electric, please log in | | | |
| | | | | | |
| R | | | 멻 | | |
| | | | | | |
| | | | | | |
| | | Where is | | | |
| | | WITELE IS | | | |
| L | | | | | 55577777755577777555 07755 |
| | | | | | |
| | | Div Yield? | | | rt by |
| Learn Home My Portfoli | o Build a Portfo | | Ca | an so | rt by |
| Learn Home My Portfoli | o Build a Portfo | | | | <i>.</i> |
| Learn Home My Portfoli | o Build a Portfo | | | an so Frank | <i>.</i> |
| Learn Home My Portfoli | | Funds ETFs Tools | | | <i>.</i> |
| | o Build a Portfo | Funds ETFs Tools | | | <i>.</i> |
| Learn Home My Portfoli | Upcoming D | olio Stoche providends | "F | - rank | <i>.</i> |
| | Upcoming D | Dividends | ided Pay Date. | - rank | <mark>ing"</mark> |
| | Upcoming D Below you will | Dividends I find a list of companies that have an upcoming trade Ex-Dividend Date or Dividend Date of Dividend Date of Dividend D | ided Pay Date. | -rank | rranking |
| | Upcoming D Below you will \$ ASX Code | Stock Funds ETFs Tools Dividends I find a list of companies that have an upcoming trade Ex-Dividend Date or Dividend Date or Dividend Date \$Company Name Ex Dividend D ate | ided Pay Date. Dividend Pay Date | Frank | Franking ◆ % |
| | Upcoming D Below you will \$ ASX Code AOG | I find a list of companies that have an upcoming trade Ex-Dividend Date or Dividend Aveo 27 Jun 2019 | ided Pay Date. Dividend Pay Date 30 Sep 2019 | Frank | Franking |
| | Upcoming D Below you will \$ ASX Code | I find a list of companies that have an upcoming trade Ex-Dividend Date or Dividend Date or Da | ided Pay Date. Dividend Pay Date 30 Sep 2019 27 Sep 2019 | Frank | Franking ◆ % |
| | Upcoming D Below you will \$ ASX Code AOG | I find a list of companies that have an upcoming trade Ex-Dividend Date or Dividend Aveo 27 Jun 2019 | ided Pay Date. Dividend Pay Date 30 Sep 2019 | Frank | Franking * % |
| | Upcoming D Below you will \$ ASX Code AOG IFN | I find a list of companies that have an upcoming trade Ex-Dividend Date or Dividend Date or Da | ided Pay Date. Dividend Pay Date 30 Sep 2019 27 Sep 2019 | -rank -mount - c 4.50 1.00 | Franking Franking 0.00 0.00 |
| | Upcoming D Below you will \$ ASX Code AOG IFN VTH | Stock Funds ETFs Tools Wividends I find a list of companies that have an upcoming trade Ex-Dividend Date or Dividend Date or Dividend Date or Dividend Date Dividend Date Dividend Date & Company Name Ex Dividend Date Dividend Date Dividend Date Aveo 27 Jun 2019 27 Jun 2019 27 Jun 2019 Infigen Energy 27 Jun 2019 01 Jul 2019 | ided Pay Date. Dividend Pay Date 30 Sep 2019 27 Sep 2019 30 Sep 2019 | Amount Amount 4.50 1.00 1.65 | Franking ◆ % 0.00 0.00 0.00 |
| Learn To Invest Stocks | Upcoming D Below you will \$ ASX Code AOG IFN VTH RIO | Stock Funds ETFs Tools Wividends I find a list of companies that have an upcoming trade Ex-Dividend Date or Dividend Date or Dividend Date Dividend Dividend ¢ Company Name Éx Dividend Date Ø Aveo 27 Jun 2019 1 Jul 2019 Infigen Energy 27 Jun 2019 01 Jul 2019 Nitalharvest Freehold Trust 01 Jul 2019 | ided Pay Date. Dividend Pay Date 30 Sep 2019 27 Sep 2019 30 Sep 2019 19 Sep 2019 | Amount Amount 4.50 1.00 1.65 307.58 | Franking Franking Mage: Mage: Mage |
| Learn To Invest Stocks ASX Market Report | Upcoming D Below you will \$ ASX Code AOG IFN VTH RIO TCXIBM | Stock Funds ETFs Tools Nividends I find a list of companies that have an upcoming trade Ex-Dividend Date or Dividend Date or Dividend Date or Dividend Date D ♦ Company Name Ex Dividend D Aveo 27 Jun 2019 P Infigen Energy 27 Jun 2019 P Vitalharvest Freehold Trust 01 Jul 2019 P Rio Tinto 08 Aug 2019 P | ided Pay Date. Dividend Pay Date 30 Sep 2019 27 Sep 2019 30 Sep 2019 19 Sep 2019 24 Sep 2019 | Amount Amount 4.50 1.00 1.65 307.58 150.50 | Franking Franking Solution Color |
| Learn To Invest Stocks ASX Market Report Overseas Market Report | Upcoming D Below you will AOG IFN VTH RIO TCXIBM TCXXOM CBA | Stock Funds ETFs Tools Wividends I find a list of companies that have an upcoming trade Ex-Dividend Date or Dividend Date or Dividend Date or Dividend Date Dividend Dividend & Company Name Ex Dividend D D D Aveo 27 Jun 2019 27 Jun 2019 1 Dividend D Infigen Energy 27 Jun 2019 01 Jul 2019 01 Jul 2019 01 Jul 2019 03 Aug 2019 04 Aug 2019 <t< td=""><td>ided Pay Date. Date 30 Sep 2019 27 Sep 2019 30 Sep 2019 30 Sep 2019 19 Sep 2019 24 Sep 2019 24 Sep 2019 24 Sep 2019 26 Sep 2019</td><td>Amount Amount 4.50 1.00 1.65 307.58 150.50 81.20 231.00</td><td>Franking Franking Mage: Mage: Mage</td></t<> | ided Pay Date. Date 30 Sep 2019 27 Sep 2019 30 Sep 2019 30 Sep 2019 19 Sep 2019 24 Sep 2019 24 Sep 2019 24 Sep 2019 26 Sep 2019 | Amount Amount 4.50 1.00 1.65 307.58 150.50 81.20 231.00 | Franking Franking Mage: Mage: Mage |
| Learn To Invest Stocks ASX Market Report Overseas Market Report YMW Issue | Upcoming D Below you will AOG IFN VTH RIO TCXIBM TCXIBM TCXXOM CBA RMD | Stock Funds ETFs Tools I find a list of companies that have an upcoming trade Ex-Dividend Date or Dividend Date or Dividend Date or Dividend Date or Dividend Date | ided Pay Date. Date 30 Sep 2019 27 Sep 2019 30 Sep 2019 30 Sep 2019 19 Sep 2019 24 Sep 2019 24 Sep 2019 24 Sep 2019 26 Sep 2019 19 Sep 2019 | Amount Amount 4.50 1.00 1.65 307.58 150.50 81.20 231.00 4.03 | Franking Franking Mage: Market Franking Mage: Market Franking Market Franking Market Franking Market |
| Learn To Invest Stocks ASX Market Report Overseas Market Report Ø YMW Issue Ø Newsletter Archive | Upcoming D Below you will AOG IFN VTH RIO TCXIBM TCXXOM CBA RMD SUN | Stock Funds ETFs Tools Nividends I find a list of companies that have an upcoming trade Ex-Dividend Date or Dividend Date or Dividend Date Dividend Dividend & Company Name Ex Dividend Date Dividend Dividend Dividend Aveo 27 Jun 2019 27 Jun 2019 4 Dividend D | ided Pay Date. Dividend Pay Date 30 Sep 2019 27 Sep 2019 30 Sep 2019 30 Sep 2019 24 Sep 2019 24 Sep 2019 24 Sep 2019 26 Sep 2019 19 Sep 2019 25 Sep 2019 | Amount Amount 4.50 1.00 1.65 307.58 150.50 81.20 231.00 4.03 44.00 | Franking Franking ◆ % 0.00 0.00 100.00 0.00 100.00 100.00 100.00 100.00 100.00 0.00 100.00 100.00 |
| Learn To Invest Stocks ASX Market Report Overseas Market Report YMW Issue | Upcoming D Below you will AOG IFN VTH RIO TCXIBM TCXIBM TCXXOM CBA RMD | Stock Funds ETFs Tools Wividends I find a list of companies that have an upcoming trade Ex-Dividend Date or Dividend Date or Dividend P Date D & Company Name Ex Dividend D D D Aveo 27 Jun 2019 27 Jun 2019 0 Infigen Energy 27 Jun 2019 0 0 Vitalharvest Freehold Trust 01 Jul 2019 0 0 08 Aug 2019 12 Aug 2019 0 12 Aug 2019 14 Aug 2019 14 Aug 2019 0 | ided Pay Date. Date 30 Sep 2019 27 Sep 2019 30 Sep 2019 30 Sep 2019 19 Sep 2019 24 Sep 2019 24 Sep 2019 24 Sep 2019 26 Sep 2019 19 Sep 2019 | Amount Amount 4.50 1.00 1.65 307.58 150.50 81.20 231.00 4.03 | Franking Franking Mage: Market Franking Mage: Market Franking Market Franking Market Franking Market |



Market Index

Upcoming Dividends for ASX Companies

Dividends are usually announced to the market 4-6 weeks before the ex-dividend date. To receive a dividend, shares in a company must be purchased BEFORE the ex-dividend date.


ETF and LIC dividend amounts aren't always available.

All amounts in Australian Dollars (AUD).

Can sort by "Yield"

| Code | Company | Days | Ex-Date | Amount | Franking | Туре | Pay-Date | Yield |
|------|------------------------|------|-------------|---------|----------|-------|-------------|-------|
| PPC | Peet Limited | 0 | 18 Sep 2019 | \$0.030 | 100% | Final | 07 Oct 2019 | 2.54% |
| SGF | SG Fleet Group Limited | 0 | 18 Sep 2019 | \$0.095 | 100% | Final | 10 Oct 2019 | 3.84% |
| PSQ | Pacific Smiles Group | 0 | 18 Sep 2019 | \$0.035 | 100% | Final | 04 Oct 2019 | 2.16% |
| KKT | Konekt Limited | 0 | 18 Sep 2019 | \$0.010 | 100% | Final | 29 Nov 2019 | 3.57% |
| WEB | Webjet Limited | 0 | 18 Sep 2019 | \$0.135 | 100% | Final | 10 Oct 2019 | 1.13% |
| PEA | Pacific Energy | 0 | 18 Sep 2019 | \$0.015 | 100% | Final | 10 Oct 2019 | 1.35% |

| 01 | 🛛 🔒 https://www.: | sharedivid | ends.com.au/u | pcoming-d | ividends/ | | 60% | *** | 91 | 2 |
|---|---|---|---|---|---|-----------|--------|-------------|----|-----|
| ted G (| Google 🛛 🧐 RealPlaye | r 🎁 Brain | ny's Share Marke | t 🍃 Aus | ssi <mark>e B</mark> usiness | Baro | ASF Do | cs | | 1.1 |
| | Australia's original | | | | | | | | | |
| | SHAREDIV | IDEND | S.COM.A | U | | | | | | |
| | APV about dotted and | - taka mastara | P | - | | | | | | |
| 1/201 | ASX share dividend dat | NAME AND ADDRESS OF | | and the Manual Control | NAME AND ADDRESS OF ADD | | | | | |
| HOME | UPCOMING DIVIDENDS | DIVIDEN | ID YIELD SCANNER | DIVIDEND | HISTORY | RESOURCES | | | | |
| | | | ["] Fi | n sort rankin | ig" | | | | | |
| /ields are ca | g table includes dividends Iculated using previous tra | | "Fl | rankin ounced as of Se | ig" | 019. | | iere Yie | | ? |
| | | | "Fl | rankin ounced as of Se & Search: [| ig" | o19. | | | | ? |
| /ields are ca Show 20 | Iculated using previous tra | | "Fl | rankin ounced as of Se | ig" | | | | | ? |
| /ields are ca Show 20 | Iculated using previous tra | iding day closi | that have been ann ing share price data | rankin ounced as of Se Search: | ptember 17, 20 | ite ‡ | | | | ? |
| Vields are ca Show 20 Code | Iculated using previous tra | ading day closi | fhat have been ann ing share price data Franking % \$ | rankin ounced as of Se Search: | ptember 17, 20 | ste + | | | | ? |
| Vields are ca Show 20 Code 5GN | CLIME INVESTMENT | ding day closi Amount 0.01 | * Franking % * 100.00% | rankin ounced as of Se Search: [Ex Dividend Date 19-09-2019 | ptember 17, 20 Payable Da 18-10-2019 | ite + | | | | ? |
| Vields are ca Show 20 Code SGN CIW | Iculated using previous tra entries Company 5G NETWORKS CLIME INVESTMENT MANAGEMENT | Amount 0.01 0.015 | * Franking % * 100.00% | rankin ounced as of Se Search: [Ex Dividend Date 19-09-2019 | ptember 17, 20 Payable Da 18-10-2019 03-10-2019 | ste + | | | | ? |
| Vields are ca Show 20 Code 5GN CIW SPK | Iculated using previous tra entries Company 5G NETWORKS CLIME INVESTMENT MANAGEMENT SPARK NEW ZEALAND | Amount 0.01 0.015 0.113846 | that have been anning share price data Franking % * 100.00% 100.00% 0.00% | rankin ounced as of Se Search: [Search:] 19-09-2019 19-09-2019 19-09-2019 | ptember 17, 20 * Payable Da 18-10-2019 03-10-2019 04-10-2019 | nte + | | | | ? |



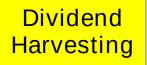
Remember that companies do not announce the concise dividend payment details until close to the date.

- Most dividend information is limited to the "latest" dividend payment, or the "next" payment IFF it is due very soon.
- So, how to estimate when the next dividend might be due?

When is next div due?

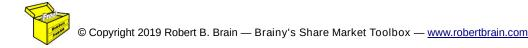
If "current" div payments are not yet announced, how to estimate when the next div might be due?

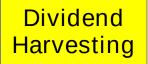
- Check historical records to see when last paid.
- Add ~180 days to the last ex-div date.



Historic dividend payments

How to find historical dividend details?



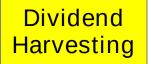


ASX.com.au...

https://www.asx.com.au/asx/markets/dividends.do

| н | ome | Prices and researc | h Pro | ducts | Services | Listings | Educ | ation | About ASX | Regulation |
|-----------------------|----------|--------------------------|------------|-------------|-------------|--------------|-----------|-------------|---------------------|------------------------|
| Prices and | Dividend | ds > Dividend search res | ults | | | | | | | |
| research Prices | Div | idend searc | h result | S | | | | | | |
| Company information | Code | Company Name | Div Amount | Ex Div Date | Record Date | Date Payable | % Franked | <u>Type</u> | Further Information | |
| Announcements | BHP | BHP GROUP LIMITED | 88.5453c | 06/09/2018 | 07/09/2018 | 25/09/2018 | 100% | Final | USD 63C FRANKED@3 | 0%; DRP NIL DISCOUNT |
| Dividends | BHP | BHP GROUP LIMITED | 141.2742c | 10/01/2019 | 11/01/2019 | 30/01/2019 | 100% | Interim | USD 102C FRANKED@ | 30% ;SPECIAL; DRP SUSP |
| > How are dividends | BHP | BHP GROUP LIMITED | 78.0806c | 07/03/2019 | 08/03/2019 | 26/03/2019 | 100% | Interim | USD 55C FRANKED@3 | 0%; DRP NIL DISC |
| released? | BHP | BHP GROUP LIMITED | 113.7026c | 05/09/2019 | 06/09/2019 | 25/09/2019 | 100% | Final | USD 78C FRANKED@3 | 0%; DRP NIL DISC |
| ASX 24 reports | | | | | | | | | | |
| Codes and descriptors | | | | | | | | | | |

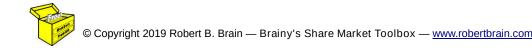




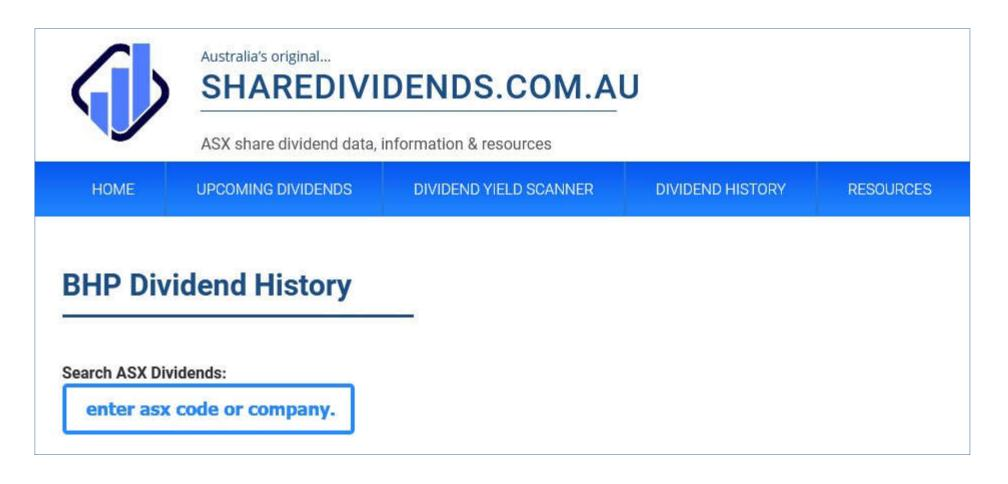
ShareDividend.com.au...

Lots of information about dividend history...

https://www.sharedividends.com.au/bhp-dividend-history/



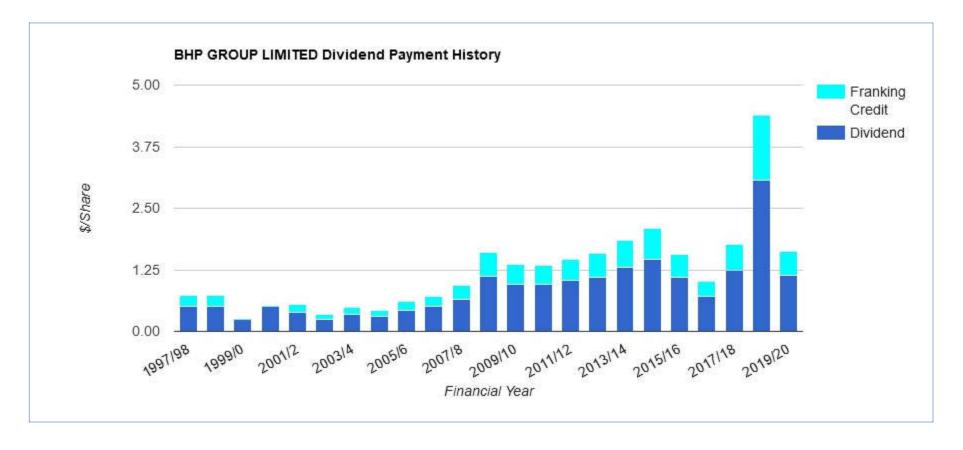
ShareDividend.com.au...



More over.../



ShareDividend.com.au...



More over.../

Dividend

Harv

DIVIDEND PAYMENT HISTORY FOR BHP GROUP LIMITED(BHP)

| | | | | | | Search: | | |
|--------------------------|------------------|-------------------|-----------|--------------------|--------------------|---------------------|---|--|
| Ex Dividend 🗸 Date | Record Date 🕴 | Payable Date 🌗 | Amount | Franking Rate 🕴 | Franking Credit | Gross Dividend 🕴 | Further Information | |
| 05-09-2019 | 06-09-2019 | 25-09-2019 | \$1.1370 | 100.00% | \$ 0.4873 | \$ 1.6243 | USD 78C FRANKED@30%; DRP NIL DISC; EST\$A | |
| 07-03-2019 | 08-03-2019 | 26-03-2019 | \$ 0.7808 | 100.00% | \$ 0.3346 | \$1.1154 | USD 55C FRANKED@30%; DRP NIL DISC | |
| 10-01-2019 | 11-01-2019 | 30-01-2019 | \$ 1.4127 | 100.00% | \$ 0.6055 | \$ 2.0182 | USD 102C FRANKED@30% ;SPECIAL; DRP SUSP | |
| 06-09-2018 | 07-09-2018 | 25-09-2018 | \$ 0.8855 | 100.00% | \$ 0.3795 | \$ 1.2649 | USD 63C FRANKED@30%; DRF NIL DISCOUNT | |
| 08-03-2018 | 09-03-2018 | 27-03-2018 | \$ 0.7059 | 100.00% | \$ 0.3025 | \$ 1.0084 | US 55C FRANKED @30% | |
| 07-09-2017 | 08-09-2017 | 26-09-2017 | \$ 0.5295 | 100.00% | \$ 0.2269 | \$ 0.7564 | US 43C FRANKED @30% | |
| 09-03-2017 | 10-03-2017 | 28-03-2017 | \$ 0.5318 | 100.00% | \$ 0.2279 | \$ 0.7597 | US 40C FRANKED @30%; EST AUD | |

Tax issues?

• Refer to ATO:

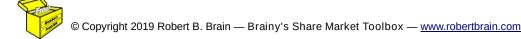
Dividend

Harvesting

https://www.ato.gov.au/Forms/You-and-your-shares-2013-14/?page=11#Holding_period_rule

| Australian G Australian Ta | | | Enter sear | ch term | | ٩ |
|--|-------|-------------------------------|--|----------------------------------|---|----------------------------------|
| Home Indivi | duals | Business | Not-for-profit | Super | Tax professionals | About ATO |
| | | | | | | 6 |
| You and your shares 2013-14 | | 0 | it not be entitle | | n a franking tax of affected by: | fset |
| How to obtain this publication | | > the related | g period rule d payments rule | | | |
| About this guide | ~ | | nd washing integrity | | ts rule prevent you from a | claiming the |
| What's new this year | ~ | franking cred | | accompanie | d by a dividend statemer | 0 |
| Basic concepts | ~ | | ent to a franking tax o | | | |
| How does a company pay dividends and distribution? | ~ | | into a scheme to get | | streaming or stripping a | 0 |
| How dividends are taxed | ~ | days (90 days However, und | s for certain preferend ler the small shareho | ce shares) to l Ider exemptic | busly hold shares 'at risk' be eligible for the franking on this rule does not apply ch is roughly equivalent to | g tax offset. y if your total |
| How non-share dividends are taxed | ~ | | | | ent tax rate of 30% for co | |

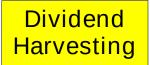
See over.../



| Australian G Australian Ta | ean march noomees | | Enter sear | ch term | | Q | |
|--|-------------------|--|---|-----------------|--|------------------------------|--|
| Home Indivi | duals | Business | Not-for-profit | Super | Tax professionals | About ATO | |
| | | | | | | | |
| /ou and your shares | 5 | You migh | t not be entitle | d to claim | a franking tax of | fset | |
| 2013-14 | | Your entitlement to a franking tax offset may be affected by: | | | | | |
| How to obtain this publication | | | g period rule | | | | |
| | | | l payments rule nd washing integrity | rule | | | |
| About this guide | \sim | | | | | and an exception of a second | |
| What's new this year | | The holding period rule and the related payments rule prevent you from claiming the franking credit even if a dividend is accompanied by a dividend statement advising that there is a franking credit attached to the dividend. | | | | | |
| Basic concepts ~ | | Your entitlement to a franking tax offset can also be affected if: | | | | | |
| | | you, or your company, undertake a dividend streaming or stripping arrangement, or | | | | | |
| How does a company pay dividends and distribution? | ~ | > you enter i | into a scheme to gel | franking cred | its (referred to as franking | g credit trading). | |
| | | Holding pe | od rule | | | | |
| How dividends are taxed | ~ | days (90 days | ofor certain preferen | ce shares) to l | usly hold shares 'at risk' be eligible for the franking n this rule does not apply | g tax offset. | |
| How non-share dividends are taxed | ~ | franking credi | t entitlement is below | v \$5,000, whic | h is roughly equivalent to ent tax rate of 30% for cor | receiving a | |

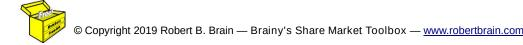
If your situation is impacted* by "the 45-day rule", then make sure to hold for 45 days.

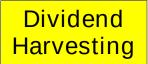
- Calculate the date that is 45 days BEFORE the ex-div date
 - so you can buy before that date and hold until ex-div; OR
- Calculate the date 45 days AFTER the ex-div date so you can buy just before ex-div date
- * Note that you might NOT be impacted, so seek tax advice.



Strategy thoughts

- Could look at share price months in advance; but dividend details might not be known for a long time;
- Dividend yield? Might change until the details are announced;
- Be mindful of the Dividend Yield. Many investors will NOT chase a value less than about 4%.






- In the approach to Dividend Season, run a weekly BullCharts scan (on weekly price data) in search of dividend details;
- Sort the scan by "ex-div date";
- For any companies whose details are not yet known, take the last ex-div date and add about 6 months to find approx expected ex-div date.

My BullCharts scan (wkly)

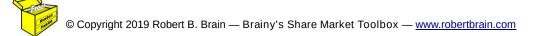
- Show the Symbol and Security name; Show the Ex-dividend date; Show the Dividend payable date
- Show the **Current dividend** amount (\$.c)
- Show the **Total dividend per share** (pa) The total of the interim and final dividend amounts.
- Show the **Dividend yield** (%pa) The total dividend per share divided by the latest end-of-day share price.
- Show the **% Franked** The franking amount (%)
- Show the **PE Ratio** The latest Price/Earnings Ratio calculated using the latest end-of-day share price and the last (historic) earnings estimate (which will usually change only 6-monthly).
- Show the Latest end-of-day share price; Show the Market cap (in millions)
- Calculate the share price rate of change The percentage change in the 30-week Exponential Moving Average (EMA) of the share price over the last 3 weeks. To indicate the approximate change in share price over the previous 3 weeks, for comparison of one company's recent share price performance to another.
- Calculate the ex-dividend date less 45 days To indicate the approximate start of the Holding Period for a possible disposal at about the ex-dividend date.
- Calculate the ex-dividend date plus 45 days To indicate the approximate end of the Holding Period for a possible purchase at about the ex-dividend date.
- Calculate the ex-dividend date plus 180 days This date might be useful for the stocks where the next dividend payment details are not yet announced, as the last payment date plus 6 months might be a good indication of the next possible payment date.






References #1

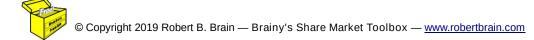
- Morning star
 - https://www.morningstar.com.au/Stocks/UpcomingDividends
- Market Index
 - <u>https://www.marketindex.com.au/upcoming-dividends</u>
- Share Dividends
 - <u>https://www.sharedividends.com.au/upcoming-dividends/</u>
- Dividend Harvester
 - <u>https://www.dividendharvester.com.au/</u>

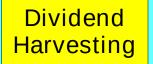




References #2

- ATO and tax implications
 - <u>https://www.ato.gov.au/Forms/You-and-your-shares-2013-14/?page=11#Holding_period_rule</u>
- Shopping for shares (Tracey Edwards)
 - https://shoppingforshares.com/dividend-stripping-strategy/_





SUMMARY

- Dividend harvesting
- Not as simple as some people make out
- Useful information is not that easy to get.





Thank you

Questions?



Brainy's Share Market Toolbox

- More information on this topic and others;
- Technical Analysis information;
- Subscribing Toolbox Members have access to lots more information;
- A special version of this slide set including "Speaker Notes" will soon be available to Toolbox Members.

See details here:

www.robertbrain.com



Dividend