Tonight is a different approach ... it has nothing to do with stock selection




Active Management = Everything you do once you have bought your stock



Feed & Water, Pasture Management, Fencing, Weed Control

Farm & Stock Management





How do you manage:

- your farm = business plan
- your herd = Management Systems & processes
- your bull = Stock & Trade Management Plan

What is the Business Of Share Trading?

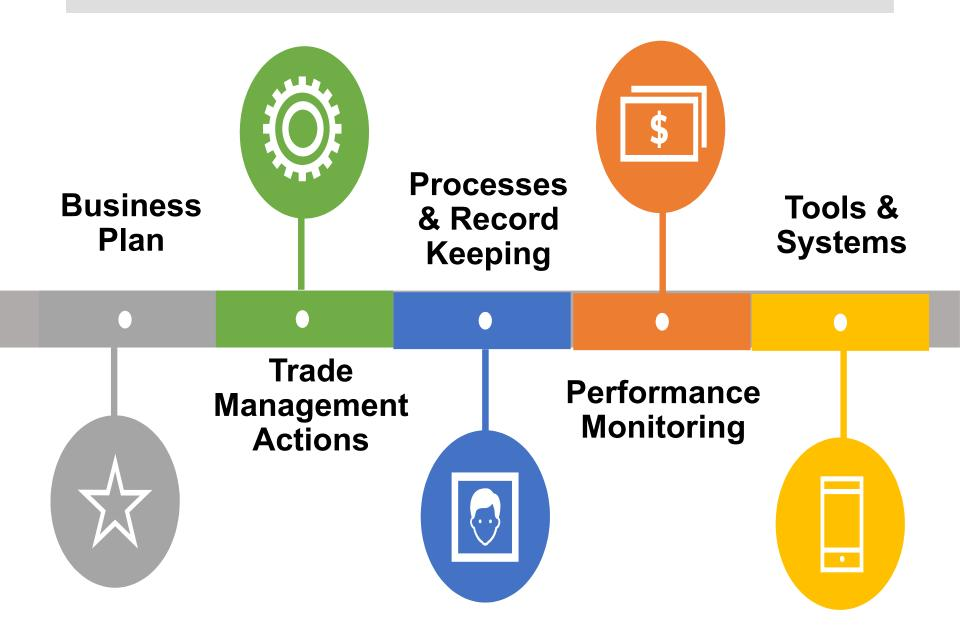


Australian Tax Office Definition:

Purpose of earning income from buying & selling shares.

- Demonstrate a business plan
- Organisation in a business-like way & keeping records
- Repetition, volume and regularity

Active Trade Management





Business Plan - RoadMap

My Journey to Improving Competency

-		o				
- In	ш	~		~	~	
- 81	va	Е 3	•		_	=
	w	~	•	~	_	

"Passive (long-term) Investor" Learning Core Trading Foundations

Amateur:

Anticipate demands & needs Use data to drive changes Add Business value

Professional:

Member of Traders Guild Master Craftsman (Virtual Apprenticeship and Degree)

Focus Area's

Education

Mind & Wellbeing

Process

Team

Portfolio & Trade System

Improvement Actions:

- Core Foundations
- Mentor
- Mental & Physical Strenght
- Emotional Wellbeing
- FOD & Weekened Routines
- Build SMG Business Elements
- Manage Admin
- Trading (paper/small)
- Learn 2 or 3 easy systems

.

Improvement Actions:

- (chart patterns, candles, indicators)
- Professional Mentor (prop firm)
- progress mental stamina/strength
- progress Emotional Wellbeing
- streamline processes & routines
- Progress Strategies & Plans
- be a disciplined professional
- Increase trade size
- master 3 strategies



Improvement Actions:

- targeted & speacialised knowledge
- advanced training
- fit & healthy
- Emotional Maturity & sense of self
- simple processes & routines
- Mature Business Strategies & Plans
- orgainised & disciplined
- leveraged position size
- diversified products & markets

Hours P/W

10 hrs

4 hrs

- 15 hrs
- 20 hrs

25 hrs

Phase 1:

Trading at Break Even Small position size Learn 3 systems

Phase 2:

Consistent small profits Increased Position size Master 3 Systems

Phase 3:

Consistent large profits Increased position sizing Increased Breadth of ideas & systems Sophistication & Maturity of systems

Question: Do you use a business plan & what type?



Business Plan - Planning & Preparation

This is my Business Plan "Premiership Portfolio"



Question: Do you have a Portfolio Plan?



Trade Actions & Management of Positions

Trying to put more to discipline into my Trade Management

Trade Management Trade Entry & Update					
Trade Entry	Code		No. Days Held		
Position	Date		Cuuret/Exit Da	ate	
Player	Price \$		Current/Exit P	Price \$	
System	Position Size \$		Current Value	\$	
Status	No. Units		% Gain/Loss		
Win/Loss		,	\$ Gain/Loss		
Profit Take Target	Stop Loss Target		Risk		
Expectancy \$	Stop Loss \$				
Price \$	1st Support Level \$		% Risk		
Expectancy %	2nd Support Level \$		\$ Risk		
Expectancy Days	25 SMAS / ATR		Portfolio Ri	isk	
Upper Resistance \$					
System Rules	Trade Management A	Actions			
TROC	Actions				
Chart Pattern					
Candle Pattern		1			
Stage Analysis	Previous	Next	Last	Delete Record	Exit
New Trade No.	Calculate	Submit - ASX	Search	Modify	Clear

Question: How do you manage your Trades?



Trade Actions & Management of Positions

Trying to put more discipline and professionalism into my Trade Management

Questions:

- How do you manage your trades? eg. systematic, distortionary, manual?
 - Automated Stop Loss, manual

- How do you track progression?
 - Price, candles, chart patterns, etc.
 - Profit Expectancy or Stop Loss
- How do you manage any actions?
- What Tools do you use?
 - BullCharts Trade Manager & Alerts
 - Nothing



Trade Performance Management

A	В	С	D	E		F
	Win Rate	Winning R-Multiple	Losing R-Multiple	Risk Per Trade		
	50%	2.00 R	1.00 R	3.0%		
		2.00 R	1.00 R			
Simulated Win Rate	58%	4		Expectancy	- 0	0.74 R
Compounded Return	717%			Std Dev		1.49 R
Key in boxes in WHIT	E only			Ratio		0.50
Trade	R-Multiple	Return	1+Return	Drawdown		Equity
0				0.0%	\$	10,000
1	-1.00 R	-3.00%	0.9700	-3.0%	\$	9,700
2	-1.00 R	-3.00%	0.9700	-5.9%	\$	9,409
3	-1.00 R	-3.00%	0.9700	-8.7%	\$	9,127
4	2.00 R	6.00%	1.0600	-3.3%	\$	9,674
5	-1.00 R	-3.00%	0.9700	-6.2%	\$	9,384
6	-1.00 R	-3.00%	0.9700	-9.0%	\$	9,103
7	2.00 R	6.00%	1.0600	-3.5%	\$	9,649
8	2.00 R	6.00%	1.0600	0.0%	\$	10,228
9	-1.00 R	-3.00%	0.9700	-3.0%	\$	9,921
10	2.00 R	6.00%	1.0600	0.0%	\$	10,516
11	2.00 R	6.00%	1.0600	0.0%	\$	11,147
12	-1.00 R	-3.00%	0.9700	-3.0%	\$	10,813
13	-1.00 R	-3.00%	0.9700	-5.9%	\$	10,488
14	2.00 R	6.00%	1.0600	-0.3%	\$	11,118
15	2.00 R	6.00%	1.0600	0.0%	Ś	11,785



Performance Management

Balanced Score Card approach

Novice/Beginner/Social/ Hobby - small Trade size - Break even - practice trade management - practice selling & stop losses	Phase 2: Intermediat/Amateur - increase position size - small profit - improve trade management - Master 2 or 3 Strategies	Phase 3: Advanced/Professional - consitent profits - use of leverage - streamlined process - simple strategies
Wellbeing Room: - Sam, Daily, Home & 9pm Routine - UoS & Meditation - Nutrition & Exercise - Rest & Recovery		Apprenticeship & Learning: Foundstions: Chart& Csndle Patterms, Indicators Practice: Training Mode & Chart Flipping & Playbook Practice: Trade Management - SL & TP Mentor & Coaching: Sunday Traders Club, Coach?
Tracker - Rourine Log		SMG - Trade Manager ASX - Trade Manager
Support: - Process Efficiency & effectivenes eg time to scan & s - System - Bullchart Scripts & anno - bull chart scripts & - Admin - ensure house is in order eg filing of paperwo eg time to Trade M - Trade Log & Diary	elect otations & scans & indicators ork and filing anagement	



Trade Process & Record Keeping

Striving to be more efficient & effective with my time



Weekly Process:

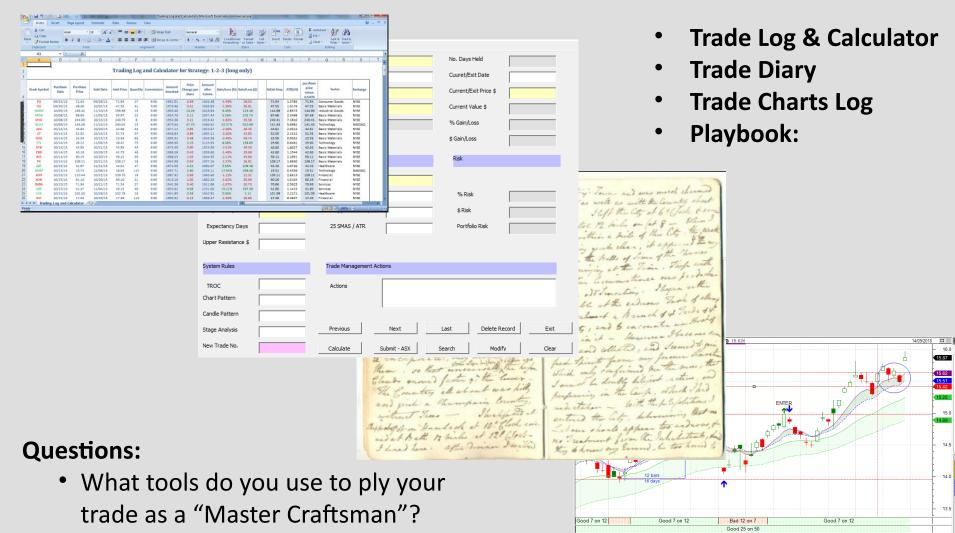
- Fri Night: Heavy lifting Watchlist & Universe Review, Market Review, Portfolio Review
- Sat Morning: Scans, Filters & shortlist
- Sun Morning: Trade Selection and Admin

Streamline and systematise trade management processes

- Trade Log: Captures Trade Entry Details
- Trade Charts Log: Screen shot of charts
 @ Entry
- Trade Diary: Written Diary of my trades
- Playbook: Screen shot of example setups



Tools (hacks & cracks & cheats) to become a Proficient Trader



Thank you





Position Size

No. of Shares = <u>% Risk Per Trade x Capital</u> ccRisk Per Share

Position Size:

- Risk a fixed percentage % of your capital for every trade
 - Nominal amount i.e. 1%-5%
 - Calculated amount 2ATR (or ??)
 - Support or resistance level

Van Tharp:

No. of Shares = % Risk Per Trade x Capital ccRisk Per Share



No. of Shares =
$$3\% \times \$10,000 = \$300 = \$638$$

- $\$0.47 \quad \0.47
No. of Shares = $\$638 = 40$ Shares $\$0.47$



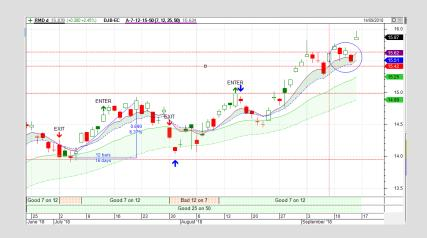
Position Size

Example:

- Risk a fixed percentage % of your capital for every trade
 - Nominal amount i.e. 1%-5%
 - Calculated amount 2ATR or ??)
 - Support or resistance level

No. of Shares = % Risk Per Trade x Capital
Risk Per Share





No. of Shares =
$$\frac{$638}{$0.47}$$
 = 40 Shares